

July 20th, 2023

Camden County Senate Bill 40 Board

(dba) Camden County Developmental Disability Resources

Open Session Board Meeting

Agenda

Camden County Senate Bill 40 Board DBA Camden County Developmental Disability Resources (CCDDR) 100 Third Street Camdenton, MO 65020

Tentative Agenda for Open Session Board Meeting on July 20th, 2023, at 6:00 PM

This Board Meeting will be held at:

255 Keystone Industrial Park Drive

Camdenton, MO 65020

Participants can also Join via WebEx/Phone:

https://camdencountydevelopmentaldisabilityresources.my.webex.com/camdencountydevelopmentald isabilityresources.my/j.php?MTID=mcda996bc2880fb553d4aa071e0ea68b8

> To Join by Phone: 1-415-655-0001 Meeting Number (Access Code): 2556 220 8887 Meeting Password: 78772492

Call to Order/Roll Call

Approval of Agenda

Approval of Open Session Board Meeting Minutes for June 13th, 2023

Acknowledgement of Distributed Materials to Board Members

- December 2022 to May 2023 Our Saviors Lighthouse Child & Development Center (OSL) Monthly Reports
- May 2023 I Wonder Y Preschool (IWYP) Monthly Report
- May 2023 Children's Learning Center (CLC) Monthly Report
- May 2023 Lake Area Industries (LAI) Monthly Report
- May 2023 Support Coordination Report
- May 2023 Agency Economic Report
- May Credit Card Statement
- Resolutions 2023-16, 2023-17, 2023-18, and Biannual Ethics Resolution

Speakers/Special Guests/Announcements

NONE

Monthly Oral Reports

- OSL
- IWYP
- CLC
- LAI
- Missouri Association of County Developmental Disabilities Services

Old Business for Discussion

NONE

New Business for Discussion

- CARF Accreditation Survey
- 2022 Audit Evers & Company, CPA's, LLC
- Osage Beach Office
- MAAS, ConneXion, HRST, DMH/DDD, and State Budget Updates
- Potential CCDDR 2023 Budget Revisions

CCDDR Reports

- May 2023 Support Coordination Report
- May 2023 Agency Economic Report

May 2023 Credit Card Statements

Discussions & Conclusion of Resolution

- 1. Resolution 2023-16: Partnership for Hope Waiver Agreement with the DDD
- 2. Resolution 2023-17: Keystone Renovations Level 2 Option Phase 2 Implementation
- 3. Resolution 2023-18: OATS Special Funding Request
- 4. Biannual Ethics Resolution

Open Discussions

Public Comment

Pursuant to ARTICLE IV, "Meetings", Section 5. Public Comment:

"The Board values input from the public. There shall be opportunity for comment by the public during the portion of the Board agenda designated for "Public Comment". Public comment shall be limited to no more than 3 minutes per person to allow all who wish to participate to speak. It is the policy of the Board that the Board shall not respond to public comment at the Board meeting."

"Only comments related to agency-related matters will be received, however such comments need not be related to specific items of the Board's agenda for the meeting. The Board shall not receive comments related to specific client matters and/or personnel grievances, which are addressed separately per Board policies and procedures."

Adjournment of Open Session

Closed Session Pursuant to Section 610.021 RSMo, subsections (13) & (14)

 The news media may obtain copies of this notice, and a direct link to the WebEx meeting can be submitted to anyone requesting access by contacting:

 Ed Thomas, CCDDR Executive Director

 5816 Osage Beach Parkway, Suite 108, Osage Beach, MO 65065

 Office: 573-693-1511

 Fax: 573-693-1515

June 13th, 2023 Open Session Minutes

CAMDEN COUNTY DEVELOPMENTAL DISABILITY RESOURCES

Open Session Minutes of June 13th, 2023

Members Present	Angela Sellers, Kym Jones, Paul DiBello, Nancy Hayes, Angela St. Joan, Ro Witt, Dr. Vicki McNamara (joined at 6:10 pm)
Members Absent	Brian Willey, Elizabeth Perkins
Others Present	Ed Thomas, Executive Director
Guests Present	Adrienne Anderson (CLC) Jeanna Booth, Lori Cornwell, Rachel Baskerville, Theresa Washburn (CCDDR) Greg Udulutch
	Annroval of Agenda

Approval of Agenda

Motion by Paul DiBello, second Nancy Hayes to approve the agenda as presented.

AYE: Angela Sellers, Kym Jones, Paul DiBello, Nancy Hayes, Ro Witt

NO: None

ABSTAIN: None

Motion carries.

Approval of Open Session Board Meeting Minutes for April 11th, 2023

Motion by Ro Witt, second Paul DiBello, to approve the Open Session Board Meeting Minutes for April 11th, 2023, as presented.

- AYE: Angela Sellers, Paul DiBello, Nancy Hayes, Ro Witt
 - NO: None

ABSTAIN: Kym Jones because she was not present at the April 11th, 2023, meeting

Motion carries.

Acknowledgement of Distributed Materials to Board Members

- March & April 2023 I Wonder Y Preschool (IWYP) Monthly Reports
- March & April 2023 Children's Learning Center (CLC) Monthly Report
- March & April 2023 Lake Area Industries (LAI) Monthly Report
- 2022 Performance Summary
- March & April 2023 Support Coordination Report
- March & April 2023 Agency Economic Report
- March & April 2023 Credit Card Statement
- Resolutions 2023-13, 2023-14, & 2023-15

Speakers/Special Guests/Announcements

• Ed Thomas introduced Theresa Washburn, the newest CCDDR Support Coordinator.

Monthly Oral Reports

I Wonder Y Preschool (IWYP) Wendy Aufdenkamp (Ed Thomas presented Narrative Report)

IWYP has one CCDDR client receiving one-on-one supports for 1.8 hours per day, 4 days per week. In March they attended 2.31 hours per day, 3 days per week.

Children's Learning Center (CLC) Adrienne Anderson

CLC had 31 children enrolled in May. There are 9 children receiving one-on-one supports and 12 children receiving day hab services. enty-four out of thirty-one had special needs or developmental delays. Families on the waiting list for a spot in August are being contacted about openings. Staff have been attending trainings for social emotional skills and discipline as well as CPR and first aid. CLC was awarded Best Preschool by Missouri Best magazine. The financial audit will be held June 22nd. The Night Glow 5k is on hold until this fall when weather will be better.

Lake Area Industries (LAI) Natalie Couch (Ed Thomas presented Narrative Report)

LAI continues to stay very busy. They are doing well and have healthy reserves.

(Dr. Vicki McNamara joined the meeting at approximately 6:10 pm)

MACDDS Ed Thomas

There are several new systems being implemented. The Missouri Adaptive Ability Scale (MAAS), Health Risk Screening Tool (HRST), and DMH's ConneXion TCM software system. Concerns with the MAAS started when assessments could not be scheduled in a timely manner. The MAAS replaces several other assessments that were being used to determine a person's eligibility for services, Prioritization of Need, and Rate Allocation Score. The assessment can only be administered by DMH employees and is being done virtually. Each assessment requires an informant.

Ed has looked at all of the MAAS assessments completed on CCDDR clients up to May 3rd and saw a trend of the MAAS showing a reduced number of functional limitation areas. This could mean people will not qualify for Waiver services, may see their services reduced, or may lose services completely.

The sign-ups for ConneXion training just went live. There is not a lot of information about what will be covered in each of the training sessions, so it is not clear which trainings staff need to attend. The training will only be held in-person in Jefferson City, Kansas City, and St. Louis. Attending a training is mandatory to have access to ConneXion. The training is estimated to cost CCDDR \$14,000. It is an unfunded mandate. There is no current plan for new hires or ongoing training after the go-live date.

The HRST is another unfunded mandate. Support coordinators and supervisors needed to complete training to be able to administer the HRST to clients with a waiver who are not receiving ISL or group home services. Training took each employee an average of 11.4 hours to complete, and there was no

reimbursement planned for the over \$16,000 in lost billing and wages. There are also concerns that the HRST is creating a legal liability for TCM agencies and should be completed by an RN instead of support coordinators.

(Angela St. Joan joined the meeting at approximately 6:30 pm)

Old Business for Discussion

DMH Budget – TCM and DSP Rates

The Governor will need to sign the budget bills but does have line-item veto authority. A small increase to provider rates is included in the DMH budget bill.

MACDDS is still pushing for a TCM rate increase. When you take into account the recent Mercer rate study and the cost-of-living index, TCMs are being paid 18.8% less than what the market rate should be.

New Business for Discussion

Potential Keystone Renovations Updates

There will be 3 different options available to choose from for renovating the Keystone facility. The architect has not sent cost estimates yet, but Ed hopes to have those by the July Board meeting.

CCDDR Reports

2022 Performance Summary

This covers performance goals for fiscal year 2022. These are internal goals for CARF accreditation. The satisfaction survey responses did drop a little to 25.5%. The other measure that is a little low is having the ISP sent to the Regional Office 21 days before the implementation date. Ed should have the 1st and 2nd quarters of 2023 completed by September. After ConneXion goes live, there will be no way to run these reports, and a new reporting mechanism will need to be designed and/or implemented.

March & April 2023 Support Coordination Reports

The total number of clients fluctuated up and down but remained well above the budgeted amount. The percentage of Medicaid claims paid vs. billed has remained steady at around 99%. Clients with a Medicaid Spend-Down must begin paying their premiums in the coming weeks or they will lose services.

March & April 2023 Agency Economic Reports

A couple of unanticipated expenses have come up, but the agency is still doing well compared to the budget.

Motion by Paul DiBello, second Nancy Hayes, to approve all reports as presented.

AYE: Angela Sellers, Kym Jones, Paul DiBello, Nancy Hayes, Dr. Vicki McNamara, Angela St. Joan, Ro Witt

NO: None

ABSTAIN: None

Motion carries.

March & April 2023 Credit Card Statements

No Questions and a vote not necessary.

Discussions & Conclusion of Resolutions

1. Resolution 2023-13: 2021 Annual Report

The 2021 Annual Report has been completed now that the 2021 Audit has been finalized.

Motion by Dr. Vicki McNamara, second Kym Jones, to approve Resolution 2023-13 as presented.

AYE: Angela Sellers, Kym Jones, Paul DiBello, Nancy Hayes, Dr. Vicki McNamara, Angela St. Joan, Ro Witt

NO: None

2. Resolution 2023-14: OSLCFDC POS Agreement January 1st to December 31st, 2023

Our Savior's Lighthouse is serving one CCDDR client. They have resubmitted updated documents, which finally completes their 2023 funding request. This agreement will be retroactive to January 1st, 2023.

Motion by Dr. Vicki McNamara, second Paul DiBello, to approve Resolution 2023-14 as presented.

AYE: Angela Sellers, Kym Jones, Paul DiBello, Nancy Hayes, Dr. Vicki McNamara, Angela St. Joan, Ro Witt

NO: None

3. Resolution 2023-15: OATS Contract Renewal July 1st, 2023, to June 30th, 2024 – Employment Transportation

This is the annual contract for transportation to and from Lake Area Industries. CCDDR is charged \$3 per trip for clients without a Medicaid waiver.

Motion by Nancy Hayes, second Paul DiBello, to approve Resolution 2023-15 as presented.

AYE: Angela Sellers, Kym Jones, Paul DiBello, Nancy Hayes, Dr. Vicki McNamara, Angela St. Joan, Ro Witt

NO: None

(Angela St. Joan left the meeting at approximately 6:20 pm)

Open Discussion

None

Public Comment

None

Adjournment of Open Session

Motion by Paul DiBello, second Ro Witt, to adjourn open session and go into closed session pursuant to Section 610.021 RSMo, subsections (13) & (14). A roll call vote was taken.

AYE: Elizabeth Perkins, Kym Jones, Paul DiBello, Nancy Hayes, Dr. Vicki McNamara, Ro Witt

NO: None

ABSTAIN: None

Motion carries.

The Open Session Board meeting was adjourned.

OSL December 2022 to May 2023 Reports

Dec 2022/Jan 2023 Actual Budget

Dec Expenses Total: \$11680.53

Quickbooks Accounting -	\$ 130.00
Food -	\$ 424.19
MO SOS	\$ 10.50
Total Payroll -	\$ 11115.84

Liabilities - \$24701.55

Payroll Taxes 1 st Qtr 2022	\$ 4681.56
Payroll Taxes 2 nd Qtr 2022	\$ 5497.82
Payroll Taxes 3 rd Qtr 2022	\$ 5179.06
Payroll Taxes 4 th Qtr 2022	\$ 5798.56
Payroll Tax State 1 st Qtr	\$ 525.00
Payroll Tax State 2 nd Qtr	\$ 599.00
Payroll Tax State 3 rd Qtr	\$ 527.00
Payroll Tax State 4 th Qtr	\$ 584.30
MO SUI 1 st Qtr 2022	\$ 252.35
MO SUI 2nd Qtr 2022	\$ 249.23
MO SUI 3 rd Qtr 2022	\$ 119.19
MO SUI 4 th Qtr 2022	\$ 155.70
MO SUI 4 th Qtr 2021	\$ 72.83
MO SUI 3 rd Qtr 2021	\$ 94.23
MO SUI 2 nd Qtr 2021	\$ 230.44
MISC ck	\$ 135.28

Income Total: \$24728.31

Tuition/Deposit - \$3924.70 Donation - 1000.00 Grant - \$16640.00 Child Serv - \$1458.70 Food Subsidy - \$1185.93 CCDDR Subsidy - \$518.98

Dec Bank Statement Beginning Balance –	\$ -101.88
Dec Income	+\$ 24728.31
Dec Cleared Expenses	<u>-\$ 11680.53</u>
Dec 31 Bank Statement Balance	\$ 12945.90
Tax Liabilities	<u>\$ -24701.55</u>
Balance after liabilities	\$ -11755.65

Jan Expenses Total: \$19155.61

Quickbooks Accounting -	\$ 130.00
Food -	\$ 634.77
State Tax	\$ 3503.01 Paid in full through 4 th Qtr 2022 including penalties.
Federal Tax	\$ 6722.98 Paid 1 st Qtr 2022, plus April 2022
Total Payroll -	\$ 8164.85

Liabilities - \$16061.37

Payroll Taxes 2 nd Qtr 2022	\$ 3774.50
Payroll Taxes 3 rd Qtr 2022	\$ 5179.06
Payroll Taxes 4 th Qtr 2022	\$ 5798.56
MO SUI 1 st Qtr 2022	\$ 252.35
MO SUI 2nd Qtr 2022	\$ 249.23
MO SUI 3 rd Qtr 2022	\$ 119.19
MO SUI 4 th Qtr 2022	\$ 155.70
MO SUI 4 th Qtr 2021	\$ 72.83
MO SUI 3 rd Qtr 2021	\$ 94.23
MO SUI 2 nd Qtr 2021	\$ 230.44
MISC ck	\$ 135.28

Income Total: \$7000.18

Tuition/Deposit - \$2226.90 Donation – 200.00 Child Serv - \$3178.69 Food Subsidy – \$1394.59 CCDDR Subsidy - \$0

Jan Bank Statement Beginning Balance –	\$ 12945.90
Jan Income	+\$ 7000.18
Jan Cleared Expenses	<u>-\$ 19155.61</u>
Jan 31 Bank Statement Balance	\$ 790.47
Tax Liabilities	<u>\$ - 16061.37</u>
Balance after liabilities	\$ -15270.90

Feb Expenses Total: \$10953.11

Quickbooks Accounting -	\$ 130.00
Food -	\$ 886.26
Lakeside Office	\$ 127.85
Venmo correction	\$ 300.00
Total Payroll -	\$ 9509.00

Liabilities - \$20305.70

Payroll Taxes 2 nd Qtr 2022	\$ 3774.50
Payroll Taxes 3 rd Qtr 2022	\$ 5179.06
Payroll Taxes 4 th Qtr 2022	\$ 5798.56
Payroll Taxes Jan 2023	\$ 1816.36
Payroll Taxes Feb 2023	\$ 1886.28
MO State Tax Jan 2023	\$ 164.00
MO State Tax Feb 2023	\$ 176.00
MO SUI Jan 2023	\$ 99.50
MO SUI Feb 2023	\$ 102.23
MO SUI 1 st Qtr 2022	\$ 252.35
MO SUI 2nd Qtr 2022	\$ 249.23
MO SUI 3 rd Qtr 2022	\$ 119.19
MO SUI 4 th Qtr 2022	\$ 155.70
MO SUI 4 th Qtr 2021	\$ 72.83
MO SUI 3 rd Qtr 2021	\$ 94.23
MO SUI 2 nd Qtr 2021	\$ 230.44
MISC ck	\$ 135.28

Income Total: \$10264.59

Tuition/Deposit - \$4375.18 Donation - \$200.00 Child Serv - \$4303.95 Food Subsidy - \$1385.46 CCDDR Subsidy - \$0

Feb Bank Statement Beginning Balance –	\$	790.47
Feb Income	+\$	10264.59
Feb Cleared Expenses	-\$	10953.11
Feb 28 Bank Statement Balance	\$	101.95
Tax Liabilities	<u>\$</u> -	<u>20305.70</u>
Balance after liabilities		20203.75

March Expenses Total: \$10344.32

Quickbooks Accounting -	\$ 130.00
Food -	\$ 796.79
Secretary of State	\$ 65.00
Phone	\$ 70.46
Total Payroll -	\$ 9282.07

Liabilities - \$22574.67

Payroll Taxes 2 nd Qtr 2022	\$ 3774.50
Payroll Taxes 3 rd Qtr 2022	\$ 5179.06
Payroll Taxes 4 th Qtr 2022	\$ 5798.56
Payroll Taxes 1 st Qtr 2023	\$ 5679.25
MO State Tax 1 st Qtr 2023	\$ 526.00
MO SUI 1 st Qtr 2023	\$ 308.05
MO SUI 1 st Qtr 2022	\$ 252.35
MO SUI 2nd Qtr 2022	\$ 249.23
MO SUI 3 rd Qtr 2022	\$ 119.19
MO SUI 4 th Qtr 2022	\$ 155.70
MO SUI 4 th Qtr 2021	\$ 72.83
MO SUI 3 rd Qtr 2021	\$ 94.23
MO SUI 2 nd Qtr 2021	\$ 230.44
MISC ck	\$ 135.28

Income Total: \$14029.56

Tuition/Deposit - \$2566.66 Donation - \$200 Child Serv - \$3512.90 Food Subsidy -Grant - \$7750.00 CCDDR Subsidy - \$0

Mar Bank Statement Beginning Balance –	\$	101.95
Mar Income	+\$	14029.56
Mar Cleared Expenses	-\$	10344.32
Mar 31 Bank Statement Balance	\$	3787.19
Tax Liabilities	<u>\$</u> -	<u>22574.67</u>
Balance after liabilities	\$-:	18787.48

April Expenses Total: \$18686.13

• •	
Quickbooks Accounting -	\$ 140.00
Food -	\$ 745.78
Amazon	\$ 184.71
Health Dept	\$ 14.53
Retention Employee	\$ 4000.00
Retention Employee	\$ 4000.00
Retention Employee	\$ 1000.00
Total Payroll -	\$ 8601.11

Liabilities - \$24721.85

Payroll Taxes 2 nd Qtr 2022	\$ 3774.50
Payroll Taxes 3 rd Qtr 2022	\$ 5179.06
Payroll Taxes 4 th Qtr 2022	\$ 5798.56
Payroll Taxes 1 st Qtr 2023	\$ 5679.25
Payroll Taxes April 2023	\$ 1865.87
MO State Tax 1 st Qtr 2023	\$ 526.00
MO State Tax April 2023	\$ 184.00
MO SUI 1 st Qtr 2023	\$ 308.05
MO SUI April 2023	\$ 97.31
MO SUI 1 st Qtr 2022	\$ 252.35
MO SUI 2nd Qtr 2022	\$ 249.23
MO SUI 3 rd Qtr 2022	\$ 119.19
MO SUI 4 th Qtr 2022	\$ 155.70
MO SUI 4 th Qtr 2021	\$ 72.83
MO SUI 3 rd Qtr 2021	\$ 94.23
MO SUI 2 nd Qtr 2021	\$ 230.44
MISC ck	\$ 135.28

Income Total: \$46954.93

Tuition/Deposit - \$2757.71 Donation - \$3200.00 Child Serv - \$3452.90 Food Subsidy - 1644.32 Grant - \$26000.00 Retention Grant - \$9900.00 CCDDR Subsidy - \$0

April Bank Statement Beginning Balance -	\$	3787.19
April Income	+\$	46954.93
April Cleared Expenses	-\$	18686.13
April 30 Bank Statement Balance	\$	32055.99
Tax Liabilities	<u>\$</u> -	24721.85
Balance after liabilities		7334.14

May Expenses Total: \$28605.98

Food -	\$ 1455.34
Lakeside office	\$ 94.90
Teach Appreciation	\$ 150.52
Gerbes	\$ 114.56
Total Payroll -	\$ 11679.34
Federal Taxes	\$ 15111.32

Liabilities - \$12749.70

Payroll Taxes 1 st Qtr 2023	\$ 5679.25
Payroll Taxes April 2023	\$ 1865.87
Payroll Taxes May 2023	\$ 2468.04
MO State Tax 1 st Qtr 2023	\$ 526.00
MO State Tax April 2023	\$ 184.00
MO State Tax May 2023	\$ 219.00
MO SUI 1 st Qtr 2023	\$ 308.05
MO SUI April 2023	\$ 97.31
MO SUI May 2023	\$ 92.93
MO SUI 1 st Qtr 2022	\$ 252.35
MO SUI 2nd Qtr 2022	\$ 249.23
MO SUI 3 rd Qtr 2022	\$ 119.19
MO SUI 4 th Qtr 2022	\$ 155.70
MO SUI 4 th Qtr 2021	\$ 72.83
MO SUI 3 rd Qtr 2021	\$ 94.23
MO SUI 2 nd Qtr 2021	\$ 230.44
MISC ck	\$ 135.28

Income Total: \$9928.85

Tuition/Deposit - \$2163.10 Donation - \$200.00 Child Serv - \$3052.90 Food Subsidy - 4181.97 CCDDR Subsidy - \$330.88

May Bank Statement Beginning Balance –	\$	32055.99
May Income	+\$	9928.85
May Cleared Expenses	-\$	28605.98
May 31 Bank Statement Balance	\$	13378.86
Tax Liabilities	<u>\$</u> -	12749.70
Balance after liabilities		629.16

IWYP May Reports

Narrative:

I Wonder Y Preschool and WAVE Childcare are not for profit, 501(c)3 Missouri Methodist supported children's programs dedicated to providing exceptional care to children 3 to 12 years of age. Highly qualified staff provide gentle and loving support to children with the primary goal of aiding each child to reach their fullest potential. Independently created curriculum incorporates a skill set geared toward individual goals and is focused on reaching physical, mental, and spiritual growth in a safe environment. I Wonder Y Preschool and WAVE Childcare are housed by Camdenton United Methodist Church and gladly accepts subsidized payments to help support family needs. All child care programs strive to create an environment that is inclusive to the needs of each child while fostering a love of learning and friendships. Inquiries into the various outreach programs supported by Camdenton United Methodist can be made by calling 573-346-5350 or visiting our website at CamUMC.org. CamUMC currently offers support through several children and youth programs. The current attendance numbers are:

14 I Wonder Y Preschoolers

42 WAVE After-School Care (Elementary Age)

(CURRENTLY PAUSED UNTIL AUG 2023) CamUMC J-Force (Youth- Elementary Age) 21 CamUMCYF (Youth- Junior High and High School Age)

Currently, one participant qualifies for CCDDR assistance for one-on-one care. This child received approximately 3.18 hours per day during the month of May (avg attendance was 5.0 days per week, with an increase in hours after May 24th or the last day of public school and the first day of full time summer attendance).

Important events include:

07/03/2023-07/06/2023: All children's and youth programs will be closed in honor of the U.S. Independence Day Celebrations

07/17/2023-07/21/2023: All enrolled children will participate in CamUMC VBS

Youth meetings are held every other week during the summer months and include special outings.

Preschool and All Day School care is offered every Monday - Friday (Holidays excluded) during summer months.

CamUMC I Wonder Y Preschool Cash Flow Statement: May 2023

Inflow:	YTD	Jan-N	/lay 2023
Tuitions:	\$ 9596.99	\$	45401.02
Donations:	\$ 300.00	\$	1700.00
DSS:	\$ 2415.00	\$	8369.79
CCDDR:	\$ 1461.46	\$	3914.57
CACFP:	\$ 876.16	\$	4200.69
Total Income:	\$ 14649.61	\$	63586.07
Outflow:			
Staff Expenses:	\$ 8956.00	\$	27470.35
Food:	\$ 2068.92	\$	6834.60
Supplies:	\$ 498.55	\$	3485.94
Misc Expenses: (printer, shared utilities)	\$ 350.00	\$	1750.00
Total Expenses:	\$ 11873.47	\$	39541.44
Total cash in =	\$ 14649.61	\$	63586.07
Total cash out =	\$ 11873.47	\$	39541.44
Total profit =	\$ 2776.14	\$	24044.63
Net liquidy =	\$ 14852.00	\$	14852.00
Net Assets =	\$ 275439.00	\$	275439.00
Net liabilities =	\$ 7996.06	\$	7996.06
Net equity=	\$ 6855.94	\$	6855.94
Shareholders equity =	\$ 275439.00	\$	275439.00

CLC May Reports



SB40/CCDDR Funding Request for June 2023

Utilizing May 2023 Records

Statement of Activity

January 1 - June 13, 2023

	FIRST STEPS	STEP AHEAD	NOT SPECIFIED	TOTAL
Revenue				
40000 INCOME				\$0.00
41000 Contributions & Grants				\$0.00
41100 CACFP		7,597.41		\$7,597.41
41200 Camden County SB40	5,550.12	76,011.33		\$81,561.45
41400 United Way Grant		5,700.00		\$5,700.00
41500 Misc. Grant Revenue		8,750.00		\$8,750.00
41700 Child Care Relief Expansion		71,619.55		\$71,619.55
Total 41000 Contributions & Grants	5,550.12	169,678.29		\$175,228.41
41800 ARPA Staff Retention		19,250.00		\$19,250.00
42000 Program Services				\$0.00
42100 First Steps				\$0.00
42130 Natural Environment Mileage	2,079.03			\$2,079.03
42150 Physical Therapy	6,750.00			\$6,750.00
42170 Speech/Language Therapy	7,767.50	1,270.00		\$9,037.50
Total 42100 First Steps	16,596.53	1,270.00	ana alay ata ang a ang a sang ata ata ata ata ata ata ata ata ata at	\$17,866.53
Total 42000 Program Services	16,596.53	1,270.00		\$17,866.53
43000 Tuition				\$0.00
43100 Dining				\$0.00
43110 Birthday		30.00		\$30.00
43120 Lunch		450.00		\$450.00
43130 Snack		90.00		\$90.00
Total 43100 Dining		570.00		\$570.00
43200 Enrollment Fees		150.00		\$150.00
43500 Tuition		11,495.00		\$11,495.00
43505 Subsidy Tuition		5,868.19		\$5,868.19
Total 43500 Tuition		17,363.19		\$17,363.19
Total 43000 Tuition		18,083.19		\$18,083.19
45000 Other Revenue		1,373.00		\$1,373.00
45200 Fundraising Income				\$0.00
45240 Scholastic, Inc.		12.94		\$12.94
45280 Pizza For A Purpose		7,231.60		\$7,231.60
Total 45200 Fundraising Income	nin kan kan kan an a	7,244.54	ann din den en en din en	\$7,244.54
45300 Donation Income		21.83		\$21.83
45310 Donations		1,115.32		\$1,115.32
45311 CLC Scholarship Fund		-450.00		\$ -450.00
45312 Community Rewards		390.93		\$390.93
45315 Bear Market		375.00		\$375.00
45351 Community Foundation of the Lake		1,983.00		\$1,983.00
45353 Alley Cats - Santas Little Helpers		3,500.00		\$3,500.00
Total 45310 Donations		6,914.25		\$6,914.25
Total 45300 Donation Income	No. (1997) (1997	6,936.08		\$6,936.08

Total 40000 Cher Revenue 15,558.62 \$15,558.62 Total 40000 INCOME 22,146.65 223,835.10 \$0.00 \$245,981.75 Chal Revenue \$22,146.65 \$223,835.10 \$0.00 \$245,981.75 Expenditures \$22,146.65 \$223,835.10 \$0.00 \$245,981.75 Expenditures \$0.000 \$245,981.75 \$0.00 \$245,981.75 Expenditures \$0.000 \$200.000 \$9,004.13 \$99,004.13 \$99,004.13 \$99,004.13 \$99,004.13 \$90,000.03 \$90,000.03 \$90,000.03		FIRST STEPS	STEP AHEAD	NOT SPECIFIED	TOTAL
Total Revenue \$22,148,68 \$22,355,10 \$0.00 \$245,961,75 GROSS PROFIT \$22,148,65 \$22,385,10 \$0.00 \$245,961,75 Expenditures \$0.00 \$245,961,75 \$0.00 \$245,961,75 S1000 EXPENDITURES \$0.00 \$9,004,13 \$99,004,13 \$99,004,13 \$99,004,13 \$99,004,13 \$99,000,13 \$90,000 \$90,	Total 45000 Other Revenue		15,553.62		\$15,553.62
Total Revenue \$22,146.55 \$223,855.10 \$0.00 \$245,981,75 GROSS PROFIT \$22,146.65 \$223,855.10 \$0.00 \$245,981,75 50000 EXPENDITURES \$0.00 \$9,004.13 \$99,004.13 \$99,004.13 51000 Employee Salaries \$9,004.13 \$99,004.13 \$99,004.13 \$99,004.13 51000 Employee Salaries \$9,004.13 \$99,004.13 \$90,000 \$80,000 51000 Employee Salaries \$9,004.13 \$99,004.13 \$99,004.13 \$99,004.13 \$99,004.13 \$99,004.13 \$90,000 \$80,000 \$80,000 \$80,000 \$80,000 \$80,000 \$80,000 \$80,000 \$80,000 \$80,000 \$80,000 \$81,010 \$24,11.00 \$24,11.00 \$24,11.00 \$24,11.00 \$24,11.00 \$24,11.00 \$24,11.04 <td< th=""><th>Total 40000 INCOME</th><th>22,146.65</th><th>223,835.10</th><th>and a second second</th><th>\$245,981.75</th></td<>	Total 40000 INCOME	22,146.65	223,835.10	and a second	\$245,981.75
GROSS PROFIT \$22,146.85 \$223,835.10 \$0.00 \$245,981.75 Exponditures \$0.00 \$245,981.75 \$0.00 S0000 Payrol Exponditures \$0.00 \$300.00 \$300.00 S1100 Employee Satarias \$99,004.13 \$31.10 \$31.11 S1400 Employee Taxes \$1.10 \$31.10 \$31.11 S1400 Employee Taxes \$1.81.81 0.00 \$81.981.15 S1000 Exployee Taxes \$1.81.48.35 0.00 \$11.04.983.85 S2000 Advertaman Comp Insurance 2,411.00 \$2.411.00 \$2.411.00 Total S1000 Payrol Expanditures 101.94 1.042.95 \$1.144.98.38 S2000 Advertaman Comp Insurance 2,236.86 \$2.236.86 \$2.236.86 54000 Fundralsing/Crants 742.75 \$742.75 \$742.75 54100 Child Care Relief Expansion 50.81 \$500.00 \$52.20 S5000 Insurance 3.961.00 \$53.981.00 \$53.981.00 S5000 Commercial Ganeral Liability 3.351.00 \$3.391.00 \$3.391.00 S5000 Inde Alone-Owerd Alone \$2.24.6	Total Revenue	\$22,146.65	\$223,835.10	\$0.00	aliana and a second
Expenditures \$0.00 50000 EXPENDITURES \$0.00 51000 Payroll Expenditures \$0.00 51100 Employee Stairaies \$9,004.13 \$99,004.13 \$1200 Background Check 31.10 \$31.10 \$1400 Employee Retirement \$90,000 \$90,000 \$15000 Payroll Expenditures \$110,499,38 0.00 \$110,499,38 \$2000 Dayroll Expenditures \$110,499,38 0.00 \$110,499,38 \$2000 Dayroll Expenditures \$110,499,38 0.00 \$110,499,38 \$2000 Dayroll Expenditures \$22,816,80 \$22,826,86 \$22,826,86 \$2000 Deprovement \$2,236,86 \$22,826,86 \$24,920 \$29,920 \$2000 Deprovement \$2,236,86 \$22,926,86 \$40,00 \$110,499,38 \$20,00 \$39,351,00 \$33,351,00 \$33,351,00 \$33,351,00 \$33,351,00 \$33,351,00 \$33,351,00 \$33,351,00 \$33,351,00 \$33,351,00 \$33,351,00 \$33,351,00 \$33,351,00 \$33,351,00 \$33,351,00 \$33,351,00 \$33,351,00 \$33,351,00 \$33,351,00 \$33,351,00	GROSS PROFIT	\$22,146.65			
50000 EXPENDITURES \$0.00 51000 Exployee Satarles 99,004.13 \$99,004.13 51200 Background Check 31.10 \$391.00 51200 Employee Ratement 900.00 \$900.00 51500 Employee Taxes 8,153.15 0.00 \$10.00 51500 Employee Taxes 10,493.38 0.00 \$110,493.38 52000 Advertising/Promotional 101.94 1,042.95 \$111,493.38 52000 Equipment 2,238.86 \$2,238.86 \$2,238.86 54000 Chuid Care Relief Expansion 50.81 \$90.83 \$30.20 54700 DPizza For A Purpose 929.00 \$323.00 \$323.00 7 total 54000 Fundraising/Grants 17,222.56 \$10,20 \$323.00 55200 Commercial General Lability 3,551.00 \$33.351.00 \$33.351.00 55200 Commercial General Lability 3,551.00 \$588.00 \$588.00 56300 Office Expenditures 41.39 \$41.39 \$41.39 56100 Commercial General Lability 558.00 \$589.00 \$589.00 56200 Commercial Geneses 15.12 4,769.15 </td <td>Expenditures</td> <td></td> <td>,,</td> <td></td> <td><i>+_</i>,</td>	Expenditures		,,		<i>+_</i> ,
51000 Payroll Expenditures \$30.00 51100 Employee Staries \$90,004.13 \$90,004.13 51200 Background Check \$31.10 \$51.10 51400 Employee Taxes \$00.00 \$900.00 51500 Workermans Comp Insurance 2.411.00 \$24.11.00 \$24.11.00 51900 Workermans Comp Insurance 2.411.00 \$24.11.00 \$24.11.00 52000 Advertising/Promotional 101.94 1,042.95 \$11.14.89 52000 Advertising/Promotional 101.94 1,042.95 \$12.14.89 54000 Fundraising/Grants 742.75 \$742.75 \$12.02.86.6 54000 Fundraising/Grants 742.75 \$17.02.86 \$50.00 55200 Commercial General Liability 3,351.00 \$33.351.00 \$33.951.00 55200 Commercial General Liability 3,351.00 \$33.961.00 \$33.961.00 55700 Chine Policy 558.00 \$558.00 \$558.00 56400 Office Supplies \$3.961.00 \$3.961.00 \$3.961.00 56400 Office Supplies \$28.45 \$523.45 \$523.45 56400 Office Supplies \$1.12<					\$0.00
51100 Employee Salarias 99,004.13 \$99,004.13 51200 Background Check 31.10 \$31.10 51200 Background Check 31.10 \$31.10 51200 Employee Ratement 900.00 \$900.00 51300 Workermans Comp Insurance 2,411.00 \$2,411.00 Total 51000 Payol Expenditures 110,99.33 0.00 \$11,144.89 52000 Advertising/Promotional 101.94 1,042.95 \$1,144.89 53000 Equipment 2,236.86 \$2,235.86 \$2,235.86 64000 Fundraising/Grants 7,42.75 \$1742.75 \$1742.75 54100 Child Care Rellet Expansion 50.81 \$50.81 \$50.81 54000 Fundraising/Grants 1,722.56 \$1,722.56 \$1,722.56 55000 Insurance 3,961.00 \$558.00 \$558.00 55000 Commercial General Lability 3,961.00 \$558.00 \$558.00 56000 Office Expenditures 4,139.05 \$4,139.05 \$4,139.05 56000 Office Expenditures 51.12 \$6,26 \$80.38 56100 Office Expenditures 51.21 \$51.70					
51200 Background Check 31.10 \$31.10 51400 Employee Retrement 900.00 \$900.00 51500 Employee Taxes \$153.15 0.00 \$8,153.15 51900 Workermans Comp Insurance 2,411.00 \$2,411.00 Total 51000 Payroll Expenditures 110,499.38 0.00 \$110,499.38 52000 Adversing/Promotional 101.94 1,04.255 \$11,114.89 53000 Equipment 2.236.86 \$2,236.86 \$2,236.86 54000 Fundraising/Grants 742.75 \$742.75 54100 Child Care Reliel Expansion 50.01 \$520.00 Total 54000 Fundraising/Grants 1,722.56 \$1,722.56 55000 Insurance \$2.00 \$3,351.00 \$3,351.00 55200 Commercial General Liability 3,351.00 \$3,361.00 \$52.00 55200 Commercial General Liability 3,361.00 \$3,361.00 \$52.00 56400 Ontimerance 3,961.00 \$3,961.00 \$3,961.00 56400 Ontime Supplies 52.34 \$52.4139.05 \$44.139.05 57400 Crist Administrative Expenditures 15.12 4,769.15			99 004 13		
51400 Employee Retirement 900.00 \$\$00.00 51500 Employee Taxes 8,163.15 0.00 \$8,163.15 51900 Workermans Comp Insurance 2,411.00 \$\$24,11.00 \$\$24,11.00 Total 51000 Payroll Expenditures 101.94 1,042.93.88 \$\$0.00 \$\$110,499.38 52000 Advertising/Formational 101.94 1,042.95 \$\$11,44.89 \$\$228.86 54000 Fundralsing/Grants 742.75 \$\$742.75 \$\$140.75 \$\$442.75 54100 Child Care Retief Expansion 50.81 \$\$50.81 \$\$50.80 7000 Pizza For A Purpose 928.00 \$\$293.00 \$\$293.00 \$\$293.00 55200 Commercial General Liability 3,351.00 \$\$3.351.00 \$\$3.351.00 55200 Commercial General Liability 564.00 \$\$58.00 \$\$58.00 55000 Office Expenditures 41.39 \$\$41.39 \$\$41.39 56100 Office Expenditures 15.12 \$\$28.52 \$\$523.45 56400 Postage & Delivery 15.12 \$\$2.62 \$\$80.38 57400 Office Expenditures 15.12 \$\$2.86 \$\$0.39					
51500 Employee Taxes 8,153.15 0.00 \$8,153.15 51900 Workermans Comp Insurance 2,411.00 \$2,411.00 \$2,411.00 Total 51000 Payroll Expenditures 110,496.38 0.00 \$110,498.38 52000 Advertising/Promotional 101.94 1,042.95 \$111,44.99 53000 Equipment 2,238.86 \$2,238.86 \$2,238.86 54000 Fundraising/Grants 742.75 \$742.75 54100 Child Care Relief Expansion 50.81 \$50.81 54700 Pizza For A Purpose 929.00 \$292.00 7otal 54000 Fundraising/Grants 1,722.56 \$1,722.56 55000 Insurance \$20.00 \$52.00 55000 Insurance \$20.00 \$52.00 55700 Cimmercial General Liability 3,351.00 \$53.351.00 55700 Cimmercial Seneral Liability 3,361.00 \$53.961.00 55700 Cimmercial Seneral Liability 3,351.00 \$52.358.00 55700 Cimmercial Seneral Liability 3,361.00 \$52.45 56400 Office Expenditures \$1.39 \$4.139.05 56100 Cocy Machine \$4.139.05					
51900 Workermans Comp Insurance 2,411.00 \$2,411.00 Total 51000 Payroll Expenditures 110,499.38 0.00 \$110,499.38 52000 Advesting/Promotional 101.94 1,042.95 \$1,144.89 52000 Advesting/Promotional 101.94 1,042.95 \$1,742.75 \$742.75 54100 Child Care Relief Expansion 50.81 \$50.81 \$50.81 54700 Pizza For A Purpose \$20.00 \$229.00 \$229.00 70tal 54000 Fundraising/Grants 1,722.56 \$1,722.56 \$1,722.56 55000 Insurance \$3,051.00 \$3,351.00 \$3,351.00 \$3,351.00 55200 Commercial General Liability 3,351.00 \$3,3561.00 \$558.00 \$558.00 56000 Insurance \$3,961.00 \$3,9861.00 \$3,9861.00 \$3,9861.00 56000 Ordine Expenditures 41.39 \$41.39 \$41.39 \$41.39 56100 Ordine Expenditures 15.12 \$4,786.31 \$52.82.85 \$564.00 \$52.82.85 \$564.00 \$3.95.10 \$3.95.10 \$3.95.12 \$3.95.12 \$3.95.12 \$3.95.12 \$3.95.12				0.00	-
Total 51000 Payroll Expenditures 110.499.38 0.00 \$110.499.38 52000 Advertising/Promotional 101.94 1,042.95 \$1,144.89 53000 Equipment 2,236.86 \$2,236.86 54000 Fundraising/Grants 742.75 \$742.75 54110 Child Care Relief Expansion 50.81 \$50.81 54700 Pizza For A Purpose 929.00 \$922.00 Total 54000 Fundraising/Grants 1,722.56 \$10.00 55000 Insurance \$0.00 \$53.851.00 \$3.351.00 55500 Urine Policy 558.00 \$55.80.00 \$55.80.00 55700 Crime Policy 558.00 \$55.80.00 \$55.80.00 56000 Insurance 3,961.00 \$3.961.00 \$3.961.00 56000 Office Expenditures 41.39 \$441.39 \$441.39 56100 Copy Machine 4,139.05 \$4,41.39 \$41.39 56400 Postage & Delivery 15.12 62.66 \$80.38 57400 Childe Supplies 512.18 \$512.18 \$512.18 57160 QuickBooks Payments Fees 1,50.00 \$175.00 \$175.00				0.00	
52000 Advertising/Promotional 101.94 1.042.95 \$1,144.89 53000 Equipment 2.236.86 \$2,236.86 \$2,236.86 54000 Fundraising/Grants 742.75 \$742.75 541100 Child Care Relief Expansion 50.81 \$50.01 54700 Pizza For A Purpose 929.00 \$929.00 7otal 54000 Fundraising/Grants 1,722.56 \$1,722.56 55000 Insurance \$0.00 \$5200 Commercial General Liability 3,351.00 \$53.351.00 55200 Commercial General Liability 3,351.00 \$53.361.00 \$53.00 \$5550.01 55000 Insurance 3,961.00 \$53.00 \$5550.01 \$558.00 \$558.00 56000 Office Expenditures 41.39 \$41.39 \$41.39 \$41.39 56100 Copy Machine 4,139.05 \$4,139.05 \$4,139.05 \$4,139.05 56400 Postage & Delivery 15.12 65.26 \$80.38 \$15.21.8 \$512.18 \$512.18 \$512.18 \$512.18 \$512.18 \$512.18 \$512.18 \$512.18 \$512.18 \$512.18 \$512.00 \$13.05.00		ana ana ana amin'ny fisiana amin'ny fisiana amin'ny fisiana amin'ny fisiana amin'ny fisiana amin'ny fisiana ami		0.00	
53000 Equipment 2,236,86 \$2,236,86 54000 Fundraising/Grants 742.75 \$742.75 54100 Child Care Relief Expansion 50.81 \$50.81 54700 Pizza For A Purpose 929.00 \$929.00 7011 Child Care Relief Expansion \$1,722.56 \$1,722.56 55000 Insurance \$0.00 \$3,351.00 \$3,351.00 55200 Commercial General Liability 3,351.00 \$3,361.00 \$550.00 55700 Crime Policy 558.00 \$558.00 \$558.00 \$558.00 56000 Office Expenditures 41.39 \$41.39 \$41.39.05 56100 Copy Machine 4,139.05 \$4,139.05 \$64.00 56400 Postage & Delivery 15.12 66.26 \$80.38 70tal 56000 Office Expenditures 15.12 4,769.15 \$4,784.27 57000 Office Expenditures 15.12 4,		101.01		0.00	
54000 Fundraising/Grants 742.75 \$742.75 54100 Child Care Relief Expansion 50.81 \$50.81 54700 Pizza For A Purpose 99.00 \$929.00 Total 54000 Fundraising/Grants 1,722.56 \$1,722.56 55000 Insurance \$0.00 \$3.351.00 \$3.351.00 55200 Commercial General Liability 3.351.00 \$52.00 \$55.00 55500 Line Policy 558.00 \$55.00 \$55.00 55700 Crime Policy 558.00 \$55.00 \$55.00 56100 Copy Machine 41.39 \$41.39 \$41.39 56100 Copy Machine 41.39.05 \$4,139.05 \$523.45 \$523.45 56400 Postage & Delivery 15.12 65.26 \$80.38 Total 56000 Office Expenditures 15.12 4,769.15 \$4,764.27 57000 Office/General Administrative Expenditures 512.18 \$512.18 \$512.18 57160 CuickBooks Payments Fees 1,359.58 \$1,359.58 \$1,359.58 \$1,359.58 \$1,700 57400 Office/General Administrative Expenditures 1,25.00 \$175.00 \$175.00		101.94			
54100 Child Care Relief Expansion 50.81 \$50.81 \$50.81 54700 Pizza For A Purpose 929.00 \$929.00 Total 54000 Fundraising/Grants 1,722.56 \$1,722.56 55000 Insurance \$0.00 \$3,351.00 \$3,351.00 55200 Commercial General Liability 3,351.00 \$3,361.00 \$552.00 55700 Crime Policy 558.00 \$556.00 \$556.00 56000 Insurance 3,961.00 \$3,961.00 \$3,961.00 56000 Office Expenditures 41.39 \$41.39.05 \$56.40 56400 Postage & Delivery 15.12 65.26 \$80.38 Total 55000 Office Expenditures 15.12 4,769.15 \$4,784.27 57000 Office/General Administrative Expenditures 512.18 \$51.21.8 \$51.21 57400 Delixek Payments Fees 1,359.58 \$1,359.58 \$1,359.58 \$1,359.58 57200 Bank Charges 61.70 \$61.70 \$175.00 \$175.00 57400 Delixek Books Payments Fees 1,359.58 \$1,359.58 \$1,359.58 \$1,359.58 \$12,50.00 \$125.00					
54700 Pizza For A Purpose 929.00 \$322.00 Total 54000 Fundraising/Grants 1,722.56 \$1,722.56 55000 Insurance \$0.00 \$3,351.00 \$33,351.00 55200 Commercial General Liability 3,351.00 \$53,351.00 \$53,351.00 55700 Crime Policy 558.00 \$558.00 \$558.00 \$558.00 56700 Office Expenditures 41.39 \$41.39 \$41.39 56100 Copy Machine 4,139.05 \$4,139.05 \$43.413.90 56300 Office Expenditures 15.12 4,769.15 \$44.784.27 57000 Office General Administrative Expenditures 512.18 \$\$12.18 \$\$12.18 57160 QuickBooks Payments Fees 1,359.58 \$13.95.58 \$13.95.58 57200 Bank Charges 61.70 \$61.70 \$61.70 57400 Office/General Administrative Expenditures 512.18 \$11.50 \$14.600 \$14.99.00 \$14.99.00 \$14.99.00 \$14.99.00 \$14.99.00 \$14.99.00 \$14.99.00 \$14.99.00 \$14.99.00 \$14.99.00 \$14.99.00 \$14.90.00 \$11.00 \$11.00 \$11.					
Total 54000 Fundralsing/Grants 1,722.56 \$1,722.56 55000 Insurance \$0.00 55200 Commercial General Liability 3,351.00 \$3,351.00 555000 Hired & Non-Owned Auto 55.00 \$558.00 55700 Crime Policy 558.00 \$558.00 55000 Insurance 3,961.00 \$3,961.00 55000 Orgine Expenditures 41.39 \$41.39 56100 Opy Machine 512.45 \$523.45 56300 Office Expenditures 512.45 \$523.45 56400 Postage & Delivery 15.12 65.26 \$80.38 Total 56000 Office Expenditures 15.12 4,769.15 \$4,784.27 57000 Diffice/General Administrative Expenditures 512.18 \$512.18 \$512.18 57100 Ouffice/General Administrative Expenditures 512.18 \$512.00 \$570.00 57200 Bank Charges 61.70 \$61.70 \$61.70 57400 Child Management Software 175.00 \$175.00 \$125.00 \$128.00 \$128.00 57600 License/Accreditation/Permit Fees 125.00 \$128.00 \$10.00 \$110.00	· · · · · · · · · · · · · · · · · · ·				\$50.81
55000 Insurance \$0.00 55200 Commercial General Liability 3,351.00 \$3,351.00 55200 Cimme Rolicy \$58.00 \$588.00 55700 Cime Policy \$58.00 \$588.00 56000 Office Expenditures 41.39 \$41.39 56100 Copy Machine 4,139.05 \$4,130.05 56300 Office Expenditures 41.39 \$41.39 56100 Copy Machine 4,139.05 \$4,130.05 56300 Office Expenditures 523.45 \$523.45 56400 Postage & Delivery 15.12 65.26 \$80.38 Total 56000 Office Expenditures 512.18 \$512.18 \$512.18 57100 Office/General Administrative Expenditures 512.18 \$512.18 \$512.18 57200 Eank Charges 61.70 \$61.70 \$61.70 57400 Child Management Software 175.00 \$175.00 \$175.00 57800 Licenses/Accreditation/Permit Fees 125.00 \$125.00 \$125.00 57400 Child Management Software 110.00 \$110.00 \$100.00 \$100.00 \$100.00 57600 Licenses/Accreditation/		and hom line and the second		Construmentation formation on the Samuel Statement	\$929.00
55200 Commercial General Liability 3,351.00 \$53,351.00 55500 Hired & Non-Owned Auto 52.00 \$55700 Crime Policy 558.00 \$558.00 55700 Crime Policy 558.00 \$558.00 \$558.00 \$558.00 Total 55000 Insurance 3,961.00 \$3,961.00 \$3,961.00 56000 Office Expenditures 41.39 \$41.39.05 56300 Office Supplies 523.45 \$523.45 56400 Postage & Delivery 15.12 65.26 \$80.38 Total 56000 Office Expenditures 15.12 4,769.15 \$44,784.27 57000 Office/General Administrative Expenditures 512.18 \$512.18 \$512.18 57160 QuickBooks Payments Fees 1,359.58 \$1,359.58 \$1,359.58 \$1,359.58 57200 Bank Charges 61.70 \$61.70 \$61.70 \$175.00 \$175.00 57700 Membership/Association Dues 110.00 \$110.00 \$110.00 \$110.00 \$110.00 \$110.00 \$110.00 \$110.00 \$110.00 \$110.00 \$110.00 \$110.00 \$110.00 \$110.00 \$110.00 \$11	Total 54000 Fundraising/Grants		1,722.56		\$1,722.56
55500 Hired & Non-Owned Auto 52:00 \$52:00 \$52:00 55700 Crime Policy 558:00 \$558:00 Total 55000 Insurance 3,961:00 \$3,961:00 56000 Office Expenditures 41:39 \$41:39 56100 Copy Machine 41:39.05 \$4,139.05 56300 Office Supplies 52:345 \$552:345 56400 Postage & Delivery 15:12 65:26 \$80:38 Total 55000 Office Expenditures 15:12 4,769.15 \$4,784.27 57000 Office/General Administrative Expenditures 512:18 \$512.18 57100 QuickBooks Payments Fees 1,359.58 \$1,359.58 57200 Bank Charges 61:70 \$61:70 57400 Child Management Software 175:00 \$175:00 57600 License/Accreditation/Permit Fees 125:00 \$110:00 57700 Membership/Association Dues 110:00 \$41:00 57000 Seminars/Training 499:00 \$499:00 58100 Classroom Consumables 743.87 \$743.87 58200 Dining 7,626:94 \$7,626:94 58200 Dining 7,	55000 Insurance				\$0.00
55700 Crime Policy 558.00 \$588.00 Total 55000 Insurance 3,961.00 \$3,961.00 56000 Office Expenditures 41.39 \$41.39 56100 Copy Machine 4,139.05 \$44,139.05 56300 Office Supplies 523.45 \$523.45 56400 Postage & Delivery 15.12 65.26 \$80.38 Total 56000 Office Expenditures 15.12 4,769.15 \$44,784.27 57000 Office/General Administrative Expenditures 512.18 \$512.18 57160 QuickBooks Payments Fees 1,359.58 \$1,359.58 57200 Bank Charges 61.70 \$61.70 57400 Child Management Software 175.00 \$175.00 57700 Membership/Association Dues 110.00 \$110.00 57400 Office/General Administrative Expenditures 2,842.46 \$2,842.46 58000 Operating Supplies \$0.00 \$110.00 57400 Child Management Software \$10.00 \$110.00 57700 Membership/Association Dues 110.00 \$110.00 57800 Operating Supplies \$0.00 \$8100 Classroom Consumables \$743.87	55200 Commercial General Liability		3,351.00		\$3,351.00
Total 55000 Insurance 3,961.00 \$\$3,961.00 56000 Office Expenditures 41.39 \$41.39 56100 Copy Machine 4,139.05 \$4,139.05 56300 Office Supplies 523.45 \$523.45 56400 Postage & Delivery 15.12 65.26 \$80.38 Total 56000 Office Expenditures 15.12 4,769.15 \$4,784.27 57000 Office Expenditures 15.12 4,769.15 \$4,784.27 57000 Office/General Administrative Expenditures 512.18 \$512.18 \$512.18 57100 QuickBooks Payments Fees 1,359.58 \$1,359.58 \$1359.58 \$1359.58 57200 Bank Charges 61.70 \$61.70 \$175.00 \$175.00 57400 Child Management Software 175.00 \$175.00 \$175.00 57700 Membership/Association Dues 110.00 \$110.00 \$10.00 57000 Colleaner/Accreditation/Permit Fees 2,842.46 \$2,842.46 \$2,842.46 58000 Operating Supplies \$0.00 \$499.00 \$499.00 58100 Classroom Consumables 743.87 \$743.87 \$7638.88	55500 Hired & Non-Owned Auto		52.00		\$52.00
56000 Office Expenditures 41.39 \$41.39 56100 Copy Machine 4,139.05 \$4,139.05 56300 Office Supplies 523.45 \$523.45 56400 Postage & Delivery 15.12 65.26 \$80.38 Total 56000 Office Expenditures 15.12 4,769.15 \$4,784.27 57000 Office/General Administrative Expenditures 512.18 \$512.18 57100 QuickBooks Payments Fees 1,359.58 \$1,359.58 57200 Bank Charges 61.70 \$61.70 57400 Child Management Software 175.00 \$175.00 57700 Membership/Association Dues 110.00 \$110.00 57900 Seminars/Training 499.00 \$499.00 58200 Office/General Administrative Expenditures 2,842.46 \$2,842.46 58000 Operating Supplies \$0.00 \$499.00 58100 Classroom Consumables 743.87 \$7,683.88 58200 Dining 7,683.88 \$7,683.88 58300 Pet 4.98 \$4.98 58200 Dining 5,636.99 \$9,336.09 59000 Program Service Fees \$0.00	55700 Crime Policy		558.00		\$558.00
56100 Copy Machine 4,139.05 \$4,139.05 56300 Office Supplies 523.45 \$523.45 56400 Postage & Delivery 15.12 65.26 \$80.38 Total 56000 Office Expenditures 15.12 4,769.15 \$4,784.27 57000 Office/General Administrative Expenditures 512.18 \$512.18 57160 QuickBooks Payments Fees 1,359.58 \$1,359.58 57200 Bank Charges 61.70 \$61.70 57400 Child Management Software 175.00 \$125.00 57700 Membership/Association Dues 110.00 \$110.00 57900 Seminars/Training 499.00 \$499.00 58000 Operating Supplies \$0.00 \$110.00 58200 Dining 7,626.94 \$7,626.94 58200 Dining 7,626.94 \$7,638.88 58300 Pet 4.98 \$4,98 58300 Pet 4.98 \$948.36 58300 Pet 4.98 \$948.36 58300 Pet 4.98 \$948.36 59000 Program Service Fees \$0.00 \$91.00 59000 Program Service Fees \$0.00 \$91.00 59100 First Steps \$0.00<	Total 55000 Insurance	anna 1997 — Tara ann an Santa ann ann ann ann ann ann ann ann ann	3,961.00		\$3,961.00
56100 Copy Machine 4,139.05 \$4,139.05 56300 Office Supplies 523.45 \$523.45 56400 Postage & Delivery 15.12 65.26 \$80.38 Total 56000 Office Expenditures 15.12 4,769.15 \$4,784.27 57000 Office/General Administrative Expenditures 512.18 \$512.18 \$512.18 57160 QuickBooks Payments Fees 1,359.58 \$1,359.58 \$1,359.58 57200 Bank Charges 61.70 \$61.70 \$61.70 57400 Child Management Software 175.00 \$125.00 \$125.00 57700 Membership/Association Dues 110.00 \$110.00 \$10.00 57900 Seminars/Training 499.00 \$499.00 \$499.00 58000 Operating Supplies \$0.00 \$110.00 \$11.00 58100 Classroom Consumables 743.87 \$743.87 \$743.87 58200 Dining 7,626.94 \$7,626.94 \$11.94 58210 Birthday 11.94 \$11.94 \$11.94 58200 Dining 7,638.88 \$7,638.88 \$7,638.88 58300 Pet 4.98 \$4,98 \$948.36 59000 Program Service Fees	56000 Office Expenditures		41.39		\$41.39
56300 Office Supplies 523.45 \$523.45 56400 Postage & Delivery 15.12 65.26 \$80.38 Total 56000 Office Expenditures 15.12 4,769.15 \$4,784.27 57000 Office/General Administrative Expenditures 512.18 \$512.18 57160 QuickBooks Payments Fees 1,359.58 \$1,359.58 57200 Bank Charges 61.70 \$61.70 57400 Child Management Software 175.00 \$175.00 57600 License/Accreditation/Permit Fees 125.00 \$125.00 57700 Membership/Association Dues 110.00 \$110.00 57000 Seminars/Training 499.00 \$499.00 58100 Cleasorom Consumables 743.87 \$743.87 58200 Dining 7,626.94 \$7,628.94 58300 Pet 4.98 \$4.98 58300 Pet 4.98 \$4.98 58400 Sanitizing 948.36 \$948.36 59000 Program Service Fees \$0.00 \$9.00 59000 Program Service Fees \$0.00 \$0.00 59100 First Steps \$0.00 \$9.36.09 \$9.336.09	56100 Copy Machine				
56400 Postage & Delivery 15.12 65.26 \$80.38 Total 56000 Office Expenditures 15.12 4,769.15 \$4,764.27 57000 Office/General Administrative Expenditures 512.18 \$512.18 57160 QuickBooks Payments Fees 1,359.58 \$1,359.58 57200 Bank Charges 61.70 \$61.70 57400 Child Management Software 175.00 \$175.00 57400 Child Management Software 125.00 \$125.00 57700 Membership/Association Dues 110.00 \$110.00 57900 Seminars/Training 499.00 \$499.00 58000 Operating Supplies \$0.00 \$11.94 58200 Dining 7,626.94 \$7,626.94 58200 Dining 7,638.88 \$7,638.88 58300 Pet 4.98 \$4.98 58400 Sanitizing 948.36 \$948.36 59000 Program Service Fees \$0.00 \$9,336.09 59000 Program Service Fees \$0.00 \$9,336.09 59000 Program Service Fees \$0.00 \$0.00 59100 First Steps \$0.00 \$0.00	56300 Office Supplies				
Total 56000 Office Expenditures 15.12 4,769.15 \$4,784.27 57000 Office/General Administrative Expenditures 512.18 \$512.18 57160 QuickBooks Payments Fees 1,359.58 \$1,359.58 57200 Bank Charges 61.70 \$61.70 57400 Child Management Software 175.00 \$175.00 57600 License/Accreditation/Permit Fees 125.00 \$125.00 57700 Membership/Association Dues 110.00 \$110.00 57900 Seminars/Training 499.00 \$499.00 7001 Classroom Consumables 743.87 \$743.87 58200 Dining 7,626.94 \$7,626.94 58200 Dining 7,638.88 \$7,638.88 58300 Pet 4.98 \$4.98 58400 Sanitizing 948.36 \$948.36 58300 Operating Supplies \$7,638.88 \$7,638.88 58300 Pet 4.98 \$4.98 58400 Sanitizing 948.36 \$948.36 59000 Program Service Fees \$0.00 \$9,036.09 59000 Program Service Fees \$0.00 \$0.00 59000 Firet St		15.12			
57000 Office/General Administrative Expenditures 512.18 \$512.18 57160 QuickBooks Payments Fees 1,359.58 \$1,359.58 57200 Bank Charges 61.70 \$61.70 57400 Child Management Software 175.00 \$175.00 57600 License/Accreditation/Permit Fees 125.00 \$125.00 57700 Membership/Association Dues 110.00 \$110.00 57900 Seminars/Training 499.00 \$499.00 Total 57000 Office/General Administrative Expenditures 2,842.46 \$2,842.46 58000 Operating Supplies \$0.00 \$110.40 58100 Classroom Consumables 743.87 \$743.87 58200 Dining 7,626.94 \$7,626.94 58210 Birthday 11.94 \$11.94 Total 58200 Dining 7,638.88 \$7,638.88 58300 Pet 4.98 \$4.98 58400 Sanitizing 948.36 \$948.36 Total 58000 Operating Supplies \$0.00 \$90.00 59000 Program Service Fees \$0.00 \$910.01 59000 Program Service Fees \$0.00 \$0.00 59100 First Steps \$0.00 \$0.00 \$0.00					
57160 QuickBooks Payments Fees 1,359.58 \$1,359.58 57200 Bank Charges 61.70 \$61.70 57400 Child Management Software 175.00 \$175.00 57600 License/Accreditation/Permit Fees 125.00 \$125.00 57700 Membership/Association Dues 110.00 \$110.00 57900 Seminars/Training 499.00 \$499.00 Total 57000 Office/General Administrative Expenditures 2,842.46 \$2,842.46 58000 Operating Supplies \$0.00 \$10.00 58100 Classroom Consumables 743.87 \$743.87 58200 Dining 7,626.94 \$7,626.94 58300 Pet 4.98 \$4.98 58300 Pet 4.98 \$948.36 58400 Sanitizing 948.36 \$948.36 58400 Sanitizing 948.36 \$948.36 59000 Program Service Fees \$0.00 \$9100 First Steps \$0.00	57000 Office/General Administrative Expenditures				
57200 Bank Charges 61.70 \$61.70 57400 Child Management Software 175.00 \$175.00 57600 License/Accreditation/Permit Fees 125.00 \$125.00 57700 Membership/Association Dues 110.00 \$110.00 57900 Seminars/Training 499.00 \$499.00 Total 57000 Office/General Administrative Expenditures 2,842.46 \$0.00 58100 Classroom Consumables 743.87 \$743.87 58200 Dining 7,626.94 \$11.94 58210 Birthday 11.94 \$11.94 Total 58200 Dining 948.36 \$948.36 58300 Pet 4.98 \$4.98 58400 Sanitizing 948.36 \$948.36 59000 Program Service Fees \$0.00 59100 First Steps \$0.00	•				
57400 Child Management Software 175.00 \$175.00 57600 License/Accreditation/Permit Fees 125.00 \$125.00 57700 Membership/Association Dues 110.00 \$110.00 57900 Seminars/Training 499.00 \$499.00 Total 57000 Office/General Administrative Expenditures 2,842.46 \$0.00 58100 Operating Supplies \$0.00 \$11.94 58200 Dining 7,626.94 \$7,626.94 58210 Birthday 11.94 \$11.94 Total 58200 Dining 7,638.88 \$7,638.88 58300 Pet 4.98 \$4.98 58400 Sanitizing 948.36 \$948.36 59000 Program Service Fees \$0.00 \$0.00 59100 First Steps \$0.00 \$0.00	•				
57600 License/Accreditation/Permit Fees 125.00 \$1125.00 57700 Membership/Association Dues 110.00 \$110.00 57900 Seminars/Training 499.00 \$499.00 Total 57000 Office/General Administrative Expenditures 2,842.46 \$2,842.46 58000 Operating Supplies \$0.00 58100 Classroom Consumables 743.87 \$743.87 58200 Dining 7,626.94 \$7,626.94 58210 Birthday 11.94 \$11.94 Total 58200 Dining 7,638.88 \$7,638.88 58300 Pet 4.98 \$4.98 58400 Sanitizing 948.36 \$948.36 59000 Program Service Fees \$0.00 \$9,036.09 59100 First Steps \$0.00 \$0.00 59100 First Steps \$0.00 \$0.00	-				
57700 Membership/Association Dues 110.00 \$110.00 57900 Seminars/Training 499.00 \$499.00 Total 57000 Office/General Administrative Expenditures 2,842.46 \$2,842.46 58000 Operating Supplies \$0.00 58100 Classroom Consumables 743.87 \$743.87 58200 Dining 7,626.94 \$7,626.94 58210 Birthday 11.94 \$11.94 Total 58200 Dining 7,638.88 \$7,638.88 58300 Pet 4.98 \$4.98 58400 Sanitizing 948.36 \$948.36 Total 58000 Operating Supplies \$9,336.09 \$9,336.09 59000 Program Service Fees \$0.00 \$9,000 59100 First Steps \$0.00 \$0.00	-				
57900 Seminars/Training 499.00 \$499.00 Total 57000 Office/General Administrative Expenditures 2,842.46 \$2,842.46 58000 Operating Supplies \$0.00 58100 Classroom Consumables 743.87 \$743.87 58200 Dining 7,626.94 \$7,626.94 58210 Birthday 11.94 \$11.94 Total 58200 Dining 7,638.88 \$7,638.88 58300 Pet 4.98 \$4.98 58400 Sanitizing 948.36 \$948.36 Total 58000 Operating Supplies 9,336.09 \$9,336.09 59000 Program Service Fees \$0.00 \$0.00 59100 First Steps \$0.00 \$0.00					
Total 57000 Office/General Administrative Expenditures 2,842.46 \$2,842.46 58000 Operating Supplies \$0.00 58100 Classroom Consumables 743.87 \$743.87 58200 Dining 7,626.94 \$7,626.94 58210 Birthday 11.94 \$11.94 Total 58200 Dining 7,638.88 \$7,638.88 58300 Pet 4.98 \$4.98 58400 Sanitizing 948.36 \$948.36 59000 Program Service Fees \$0.00 \$0.00 59100 First Steps \$0.00 \$0.00	1 Discourse in the second s				
58000 Operating Supplies \$0.00 58100 Classroom Consumables 743.87 \$743.87 58200 Dining 7,626.94 \$7,626.94 58210 Birthday 11.94 \$11.94 Total 58200 Dining 7,638.88 \$7,638.88 58300 Pet 4.98 \$4.98 58400 Sanitizing 948.36 \$948.36 59000 Program Service Fees \$0.00 \$0.00 59100 First Steps \$0.00 \$0.00			the operation of the second		
58100 Classroom Consumables 743.87 \$743.87 58200 Dining 7,626.94 \$7,626.94 58210 Birthday 11.94 \$11.94 Total 58200 Dining 7,638.88 \$7,638.88 58300 Pet 4.98 \$4.98 58400 Sanitizing 948.36 \$948.36 Total 58000 Operating Supplies 9,336.09 \$9,336.09 59000 Program Service Fees \$0.00 \$0.00 59100 First Steps \$0.00 \$0.00	· · · · · · · · · · · · · · · · · · ·		2,042.40		
58200 Dining 7,626.94 \$7,626.94 58210 Birthday 11.94 \$11.94 Total 58200 Dining 7,638.88 \$7,638.88 58300 Pet 4.98 \$4.98 58400 Sanitizing 948.36 \$948.36 Total 58000 Operating Supplies 9,336.09 \$9,336.09 59000 Program Service Fees \$0.00 \$0.00 59100 First Steps \$0.00 \$0.00			740.07		
58210 Birthday 11.94 \$11.94 Total 58200 Dining 7,638.88 \$7,638.88 58300 Pet 4.98 \$4.98 58400 Sanitizing 948.36 \$948.36 Total 58000 Operating Supplies 9,336.09 \$9,336.09 59000 Program Service Fees \$0.00 \$0.00 59100 First Steps \$0.00 \$0.00					
Total 58200 Dining 7,638.88 \$7,638.88 58300 Pet 4.98 \$4.98 58400 Sanitizing 948.36 \$948.36 Total 58000 Operating Supplies 9,336.09 \$9,336.09 59000 Program Service Fees \$0.00 \$0.00 59100 First Steps \$0.00 \$0.00					
58300 Pet 4.98 \$4.98 58400 Sanitizing 948.36 \$948.36 Total 58000 Operating Supplies 9,336.09 \$9,336.09 59000 Program Service Fees \$0.00 59100 First Steps \$0.00		a nila andere elimentation in metricological providence president and the state of m			
58400 Sanitizing 948.36 \$948.36 Total 58000 Operating Supplies 9,336.09 \$9,336.09 59000 Program Service Fees \$0.00 59100 First Steps \$0.00			7,638.88		\$7,638.88
Total 58000 Operating Supplies 9,336.09 \$9,336.09 59000 Program Service Fees \$0.00 59100 First Steps \$0.00			4.98		\$4.98
59000 Program Service Fees \$0.00 59100 First Steps \$0.00			948.36		\$948.36
59100 First Steps \$0.00	Total 58000 Operating Supplies		9,336.09		\$9,336.09
59100 First Steps \$0.00	59000 Program Service Fees				\$0.00
	59100 First Steps				
	59130 Natural Environment Mileage	2,340.50			

	FIRST STEPS	STEP AHEAD	NOT SPECIFIED	TOTAL
59150 Physical Therapy	5,996.48			\$5,996.48
59170 Speech/Language Therapy	8,396.81			\$8,396.81
Total 59100 First Steps	16,733.79			\$16,733.79
Total 59000 Program Service Fees	16,733.79		999	\$16,733.79
61000 Repair & Maintenance		33.44		\$33.44
62000 Safety & Security	159.00	1,417.74		\$1,576.74
63000 Utilities	5.00	15.00		\$20.00
63100 Electric		2,551.66		\$2,551.66
63200 Internet	82.95	331.94		\$414.89
63300 Telephone	134.94	529.87		\$664.81
63400 Trash Service		239.46		\$239.46
63500 Water Softener		145.25		\$145.25
Total 63000 Utilities	222.89	3,813.18	ann ann an grann an	\$4,036.07
Total 50000 EXPENDITURES	17,232.74	141,674.81	0.00	\$158,907.55
Payroll Expenses				\$0.00
Company Contributions				\$0.00
Retirement		450.00	·	\$450.00
Total Company Contributions		450.00		\$450.00
Total Payroll Expenses	nene altabations onenentidatementationen an ere timber and an ere timber and a boundary of the second second se	450.00		\$450.00
Reimbursements		257.88		\$257.88
Total Expenditures	\$17,232.74	\$142,382.69	\$0.00	\$159,615.43
NET OPERATING REVENUE	\$4,913.91	\$81,452.41	\$0.00	\$86,366.32
NET REVENUE	\$4,913.91	\$81,452.41	\$0.00	\$86,366.32

Statement of Activity

May 2023

	FIRST STEPS	STEP AHEAD	NOT SPECIFIED	TOTAL
Revenue				
40000 INCOME				\$0.00
41000 Contributions & Grants				\$0.00
41100 CACFP		1,616.88		\$1,616.88
Total 41000 Contributions & Grants		1,616.88		\$1,616.88
41800 ARPA Staff Retention		19,250.00		\$19,250.00
42000 Program Services				\$0.00
42100 First Steps				\$0.00
42130 Natural Environment Mileage	553.35			\$553.35
42150 Physical Therapy	1,825.00			\$1,825.00
42170 Speech/Language Therapy	1,551.25			\$1,551.25
Total 42100 First Steps	3,929.60			\$3,929.60
Total 42000 Program Services	3,929.60			\$3,929.60
43000 Tuition				\$0.00
43100 Dining				\$0.00
43120 Lunch		100.00		\$100.00
43130 Snack		20.00		\$20.00
Total 43100 Dining		120.00		\$120.00
43200 Enrollment Fees		75.00		\$75.00
43500 Tuition		2,310.00		\$2,310.00
43505 Subsidy Tuition		789.64		\$789.64
Total 43500 Tuition		3,099.64		\$3,099.64
Total 43000 Tuition	ana manananananana a ana anang kata ana handa ana ana ana ana ana ana ana ana ana	3,294.64	overal an ensurement of the last measure association	\$3,294.64
45000 Other Revenue				\$0.00
45300 Donation Income		21.83		\$21.83
Total 45000 Other Revenue	annon a suite ann an ann ann ann ann ann ann ann ann	21.83		\$21.83
Total 40000 INCOME	3,929.60	24,183.35		\$28,112.95
Total Revenue	\$3,929.60	\$24,183.35	\$0.00	\$28,112.95
GROSS PROFIT	\$3,929.60	\$24,183.35	\$0.00	\$28,112.95
Expenditures				
50000 EXPENDITURES				\$0.00
51000 Payroll Expenditures				\$0.00
51100 Employee Salaries		21,590.80		\$21,590.80
51200 Background Check		31.10		\$31.10
51400 Employee Retirement	1			\$0.00
51440 Executive Director	stews 0	180.00		\$180.00
Total 51400 Employee Retirement		180.00		\$180.00
51500 Employee Taxes		1,763.61	-0.01	\$1,763.60
Total 51000 Payroll Expenditures	ann an an Anna	23,565.51	-0.01	\$23,565.50
52000 Advertising/Promotional		760.96		\$760.96
53000 Equipment		89.99		\$89.99
56000 Office Expenditures				

	FIRST STEPS	STEP AHEAD	NOT SPECIFIED	TOTAL
56300 Office Supplies		148.81		\$148.81
Total 56000 Office Expenditures		148.81		\$148.81
57000 Office/General Administrative Expenditures		431.45		\$431.45
57160 QuickBooks Payments Fees		239.94		\$239.94
57200 Bank Charges		11.95		\$11.95
57400 Child Management Software		35.00		\$35.00
57600 License/Accreditation/Permit Fees	a anna an	125.00		\$125.00
Total 57000 Office/General Administrative Expenditures		843.34		\$843.34
58000 Operating Supplies				\$0.00
58100 Classroom Consumables		154.36		\$154.36
58200 Dining		1,355.59		\$1,355.59
58210 Birthday		11.94		\$11.94
Total 58200 Dining	ан на селото на селот	1,367.53	an a	\$1,367.53
58400 Sanitizing		463.39		\$463.39
Total 58000 Operating Supplies	an 3,900 anno ann an 1999 ann ann ann ann ann ann ann ann ann	1,985.28		\$1,985.28
59000 Program Service Fees				\$0.00
59100 First Steps				\$0.00
59130 Natural Environment Mileage	435.30			\$435.30
59150 Physical Therapy	1,553.12			\$1,553.12
59170 Speech/Language Therapy	1,568.75			\$1,568.75
Total 59100 First Steps	3,557.17			\$3,557.17
Total 59000 Program Service Fees	3,557.17			\$3,557.17
61000 Repair & Maintenance		33.44		\$33.44
62000 Safety & Security	15.00	172.50		\$187.50
63000 Utilities		5.00		\$5.00
63100 Electric		379.34		\$379.34
63200 Internet	12.99	51.99		\$64.98
63300 Telephone	22.99	91.98		\$114.97
63400 Trash Service		39.91		\$39.91
63500 Water Softener		24.00		\$24.00
Total 63000 Utilities	35.98	592.22	annan an ann an an ann an ann an ann an	\$628.20
Total 50000 EXPENDITURES	3,608.15	28,192.05	-0.01	\$31,800.19
Payroll Expenses				\$0.00
Company Contributions				\$0.00
Retirement		90.00		\$90.00
Total Company Contributions	ан Хон Аннин (МАЧИН, М. (ЧТОТКАКСАКСИ) - (ООС МОЛО И), адаал ал онооноо соо соо	90.00		\$90.00
Total Payroll Expenses	ana amin'ny amin'ny amin'ny faninana amin' amin'ny fanina amin' amin' amin' amin' amin' amin' amin' amin' amin'	90.00		\$90.00
Total Expenditures	\$3,608.15	\$28,282.05	\$ -0.01	\$31,890.19
NET OPERATING REVENUE	\$321.45	\$ -4,098.70	\$0.01	\$ -3,777.24
IET REVENUE	\$321.45	\$ -4,098.70	\$0.01	\$ -3,777.24

Statement of Cash Flows

January 1 - June 13, 2023

	TOTAL
OPERATING ACTIVITIES	
Net Revenue	86,366.32
Adjustments to reconcile Net Revenue to Net Cash provided by operations:	
Accounts Receivable (A/R)	-600.00
Accounts Payable (A/P)	160.95
21000 CBOLO MasterCard -8027	-7,106.19
21200 Kroger-DS1634 CLC	-865.56
22300 Payroll Liabilities:Federal Taxes (941/944)	-1,711.55
22400 Payroll Liabilities:MO Income Tax	-435.00
22500 Payroll Liabilities:MO Unemployment Tax	37.86
Direct Deposit Payable	0.00
Payroll Liabilities:Ascensus	900.00
Total Adjustments to reconcile Net Revenue to Net Cash provided by operations:	-9,619.49
Net cash provided by operating activities	\$76,746.83
NET CASH INCREASE FOR PERIOD	\$76,746.83
Cash at beginning of period	69,686.97
CASH AT END OF PERIOD	\$146,433.80

Statement of Cash Flows

May 2023

	TOTAL
OPERATING ACTIVITIES	
Net Revenue	-3,777.24
Adjustments to reconcile Net Revenue to Net Cash provided by operations:	
Accounts Receivable (A/R)	-120.00
Accounts Payable (A/P)	751.67
21000 CBOLO MasterCard -8027	-2,702.96
21200 Kroger-DS1634 CLC	-2,068.00
22300 Payroll Liabilities:Federal Taxes (941/944)	0.00
22400 Payroll Liabilities:MO Income Tax	40.00
22500 Payroll Liabilities:MO Unemployment Tax	-287.97
Direct Deposit Payable	0.00
Payroll Liabilities:Ascensus	180.00
Total Adjustments to reconcile Net Revenue to Net Cash provided by operations:	-4,207.26
Net cash provided by operating activities	\$ -7,984.50
NET CASH INCREASE FOR PERIOD	\$ -7,984.50
Cash at beginning of period	149,424.44
CASH AT END OF PERIOD	\$141,439.94

Statement of Financial Position

As of June 13, 2023

ASSETS	TOTAL
Current Assets	
Bank Accounts	
11000 CBOLO Checking	146,433.80
Total Bank Accounts	\$146,433.80
Accounts Receivable	\$1.10,100.00
Accounts Receivable (A/R)	1,200.00
Total Accounts Receivable	\$1,200.00
Other Current Assets	
14000 Undeposited Funds	0.00
Cash Advance	700.00
Payroll Corrections	-464.47
Prepaid Expenses	7,971.74
Repayment	ž.
Cash Advance Repayment	-1,000.00
Total Repayment	-1,000.00
Total Other Current Assets	\$7,207.27
Total Current Assets	\$154,841.07
IABILITIES AND EQUITY Liabilities	\$154,841.07
IABILITIES AND EQUITY Liabilities Current Liabilities Accounts Payable	
LIABILITIES AND EQUITY Liabilities Current Liabilities Accounts Payable Accounts Payable (A/P)	184.95
IABILITIES AND EQUITY Liabilities Current Liabilities Accounts Payable Accounts Payable (A/P) Total Accounts Payable	184.95
IABILITIES AND EQUITY Liabilities Current Liabilities Accounts Payable Accounts Payable (A/P) Total Accounts Payable Credit Cards	184.95 \$184.95
IABILITIES AND EQUITY Liabilities Current Liabilities Accounts Payable Accounts Payable (A/P) Total Accounts Payable Credit Cards 21000 CBOLO MasterCard -8027	184.95 \$184.95 1,452.55
IABILITIES AND EQUITY Liabilities Current Liabilities Accounts Payable Accounts Payable (A/P) Total Accounts Payable Credit Cards	184.95 \$184.95 1,452.55 0.00
IABILITIES AND EQUITY Liabilities Current Liabilities Accounts Payable Accounts Payable (A/P) Total Accounts Payable Credit Cards 21000 CBOLO MasterCard -8027 21200 Kroger-DS1634 CLC Total Credit Cards	184.95 \$184.95 1,452.55 0.00
IABILITIES AND EQUITY Liabilities Current Liabilities Accounts Payable Accounts Payable (A/P) Total Accounts Payable Credit Cards 21000 CBOLO MasterCard -8027 21200 Kroger-DS1634 CLC	184.95 \$184.95 1,452.55 0.00
IABILITIES AND EQUITY Liabilities Current Liabilities Accounts Payable Accounts Payable (A/P) Total Accounts Payable Credit Cards 21000 CBOLO MasterCard -8027 21200 Kroger-DS1634 CLC Total Credit Cards Other Current Liabilities	184.95 \$184.95 1,452.55 0.00 \$1,452.55
IABILITIES AND EQUITY Liabilities Current Liabilities Accounts Payable Accounts Payable (A/P) Total Accounts Payable Credit Cards 21000 CBOLO MasterCard -8027 21200 Kroger-DS1634 CLC Total Credit Cards Other Current Liabilities 22000 Payroll Liabilities	184.95 \$184.95 1,452.55 0.00 \$1,452.55 2,191.63
IABILITIES AND EQUITY Liabilities Current Liabilities Accounts Payable Accounts Payable (A/P) Total Accounts Payable Credit Cards 21000 CBOLO MasterCard -8027 21200 Kroger-DS1634 CLC Total Credit Cards Other Current Liabilities 22000 Payroll Liabilities 22100 Anthem	184.95 \$184.95 1,452.55 0.00 \$1,452.55 2,191.63 3,141.44
IABILITIES AND EQUITY Liabilities Current Liabilities Accounts Payable Accounts Payable (A/P) Total Accounts Payable Credit Cards 21000 CBOLO MasterCard -8027 21200 Kroger-DS1634 CLC Total Credit Cards Other Current Liabilities 22000 Payroll Liabilities 22100 Anthem 22200 Childcare Tuition	184.95 \$184.95 1,452.55 0.00 \$1,452.55 2,191.63 3,141.44 -8,242.58
IABILITIES AND EQUITY Liabilities Current Liabilities Accounts Payable Accounts Payable (A/P) Total Accounts Payable Credit Cards 21000 CBOLO MasterCard -8027 21200 Kroger-DS1634 CLC Total Credit Cards Other Current Liabilities 22000 Payroll Liabilities 22100 Anthem 22200 Childcare Tuition 22300 Federal Taxes (941/944) 22400 MO Income Tax 22500 MO Unemployment Tax	184.95 \$184.95 1,452.55 0.00 \$1,452.55 2,191.63 3,141.44 -8,242.58 -2,842.48
IABILITIES AND EQUITY Liabilities Current Liabilities Accounts Payable Accounts Payable (A/P) Total Accounts Payable Credit Cards 21000 CBOLO MasterCard -8027 21200 Kroger-DS1634 CLC Total Credit Cards Other Current Liabilities 22000 Payroll Liabilities 22100 Anthem 22200 Childcare Tuition 22300 Federal Taxes (941/944) 22400 MO Income Tax 22500 MO Unemployment Tax 22600 Primevest Financial	184.95 \$184.95 1,452.55 0.00 \$1,452.55 2,191.63 3,141.44 -8,242.56 -2,842.48 -840.83
IABILITIES AND EQUITY Liabilities Current Liabilities Accounts Payable Accounts Payable (A/P) Total Accounts Payable Credit Cards 21000 CBOLO MasterCard -8027 21200 Kroger-DS1634 CLC Total Credit Cards Other Current Liabilities 22000 Payroll Liabilities 22100 Anthem 22200 Childcare Tuition 22300 Federal Taxes (941/944) 22400 MO Income Tax 22500 MO Unemployment Tax 22600 Primevest Financial Aflac	184.95 \$184.95 1,452.55 0.00 \$1,452.55 2,191.63 3,141.44 -8,242.58 -2,842.48 -2,842.48 -840.83 448.19
IABILITIES AND EQUITY Liabilities Current Liabilities Accounts Payable Accounts Payable (A/P) Total Accounts Payable Credit Cards 21000 CBOLO MasterCard -8027 21200 Kroger-DS1634 CLC Total Credit Cards Other Current Liabilities 22000 Payroll Liabilities 22100 Anthem 22200 Childcare Tuition 22300 Federal Taxes (941/944) 22400 MO Income Tax 22500 MO Unemployment Tax 22600 Primevest Financial Aflac Aliera	184.95 \$184.95 1,452.55 0.00 \$1,452.55 2,191.63 3,141.44 -8,242.58 -2,842.48 -2,842.48 -840.83 448.19 8,859.15
LIABILITIES AND EQUITY Liabilities Current Liabilities Accounts Payable Accounts Payable (A/P) Total Accounts Payable Credit Cards 21000 CBOLO MasterCard -8027 21200 Kroger-DS1634 CLC Total Credit Cards Other Current Liabilities 22000 Payroll Liabilities 22100 Anthem 22200 Childcare Tuition 22300 Federal Taxes (941/944) 22400 MO Income Tax 22500 MO Unemployment Tax 22600 Primevest Financial Aflac Aliera Ascensus	184.95 \$184.95 1,452.55 0.00 \$1,452.55 2,191.63 3,141.44 -8,242.58 -2,842.48 -2,842.48 -840.83 448.19 8,859.15 9,354.60 14,385.00
Current Liabilities Accounts Payable Accounts Payable (A/P) Total Accounts Payable Credit Cards 21000 CBOLO MasterCard -8027 21200 Kroger-DS1634 CLC Total Credit Cards Other Current Liabilities 22000 Payroll Liabilities 22000 Payroll Liabilities 22100 Anthem 22200 Childcare Tuition 22300 Federal Taxes (941/944) 22400 MO Income Tax 22500 MO Unemployment Tax 22600 Primevest Financial Aflac Aliera	\$154,841.07 184.95 \$184.95 \$184.95 1,452.55 0.00 \$1,452.55 2,191.63 3,141.44 -8,242.58 -2,842.48 -2,942.48 -2

	TOTAL
Globe Life Accidental Insurance - Pre-Tax Insurance	903.09
Globe Life After Tax	113.52
Health Care (United HealthCare)	821.87
US Department of Education	1,115.65
Total 22000 Payroll Liabilities	29,713.14
Direct Deposit Payable	0.00
Total Other Current Liabilities	\$29,713.14
Total Current Liabilities	\$31,350.64
Total Liabilities	\$31,350.64
Equity	
30000 Opening Balance Equity	13,816.12
Retained Earnings	23,307.99
Net Revenue	86,366.32
Total Equity	\$123,490.43
OTAL LIABILITIES AND EQUITY	\$154,841.07

A/R Aging Summary

As of May 31, 2023

TOTAL	\$ -330.00	\$450.00	\$0.00	\$0.00	\$0.00	\$120.00
$\times \times \times \times$	-330.00					\$ -330.00
\times		450.00				\$450.00
	CURRENT	1 - 30	31 - 60	61 - 90	91 AND OVER	TOTAL

A/R Aging Summary

As of June 13, 2023

TOTAL	\$0.00	\$1,200.00	\$0.00	\$0.00	\$0.00	\$1,200.00
	1911 - 1915 - 1914 - 1914 - 1914 - 1914 - 1914 - 1914 - 1914 - 1914 - 1914 - 1914 - 1914 - 1914 - 1914 - 1914 -	600.00				\$600.00
\times		600.00				\$600.00
	CURRENT	1 - 30	31 - 60	61 - 90	91 AND OVER	TOTAL

A/P Aging Summary

As of May 31, 2023

TOTAL	\$4,004.22	\$0.00	\$0.00	\$0.00	\$0.00	\$4,004.22
Lebanon Phone Center & Alarm, Inc.	75.00	······································		Construction of the local data and the locae data a		\$75.00
Laclede Electric Cooperative	379.34					\$379.34
Kroger/Gerbes	1,893.97					\$1,893.97
GFL Environmental	39.91					\$39.91
Bankcard Services	1,616.00					\$1,616.00
	CURRENT	1 - 30	31 - 60	61 - 90	91 AND OVER	TOTAL

A/P Aging Summary

As of June 13, 2023

	CURRENT	1 - 30	31 - 60	61 - 90	91 AND OVER	TOTAL
Charter Business	184.95					\$184.95
TOTAL	\$184.95	\$0.00	\$0.00	\$0.00	\$0.00	\$184.95

CHILDREN'S LEARNING CENTER AGENCY UPDATE/PROGRESS REPORT May 2023/June 2023

• CHILD COUNT/ATTENDANCE

The Step Ahead program had 31 children enrolled in May, some children are not attending the Summer Session due to vacations. We have started contacting children from of our waiting list and scheduling them to attend in August for the 2023-2024 school year.

9 one on ones (all with varying part time schedules) and 12 day habilitation children with varying full time and part time schedules.

24 out of 31 children enrolled currently have special needs or developmental delays.

• <u>COMMUNTY EVENTS</u>

Attending:

- On May 17th, students had a water safety training with by Katie from the Camdenton Health Department. Each student received a free lifejacket.
- On May 26th, CLC staff attended a Conscious Discipline training with Social/Emotional Learning from the Center for Excellence in CHILD Wellbeing.
- On May 31st, CLC staff attended CPR and First Aid Training.
- On June 1st Adrienne and Megan attended The Missouri Best Awards, by Missouri Magazine. CLC was awarded Missouri's Best Preschool.

Current / Upcoming:

o **<u>GENERAL PROGRAM NEWS</u>**

- CLC is still looking for new providers (SLP, OT, PT, SI) to join our First Steps Agency.
- CLC's audit is scheduled for June 22nd.

• **<u>GRANTS/FUNDRAISERS</u>**

- The Night Glow 5K date is TBD. We are hoping to have the event in September and move the event back to Camdenton High School.

LAI May Reports







Monthly Financial Reports

Lake Area Industries, Inc.

MAY 31, 2023

Lake Area Industries, Inc. Balance Sheet Comparison

Dalalice Sheet Compa		
100570	5/31/2023	5/31/2022
ASSETS		
Current Assets		
Bank Accounts		
LAI Checking/Money Market	36,026	
OPERATING OAK STAR	115,524	749,56
SPECIAL FUNDING & GRANT (deleted)	0	25,26
Total Bank Accounts	151,550	774,82
Total Accounts Receivable	60,175	60,97
Other Current Assets		
Certificates of Deposit		
2023 06.27 CD OakStar45%	25,886	25,75
2023 09.30 CD Central Bank 4.78%	125,000	
2023 10.22 CD OakStar - 3.25%	26,306	25,80
2024 01.06 CD OakStar - 4.05%	26,027	25,67
2024 01.08 CD- Heritage - 4.184%	252,551	
2024 10.07 CD Edward Jones - 5% #1	125,000	
2024 10.07 CD Edward Jones - 5% #2	125,000	
2024 10.15 CD Edward Jones - 4.75%	7,000	
2025 04.07 CD Edward Jones - 4.9% #1	118,000	
2025 04.07 CD Edward Jones - 4.9% #2	118,000	
2025 04.14 CD Edward Jones - 4.7%	7,000	
Certificate of Deposit 12 mo mat 3/18/2275% (deleted)	0	100,75
Certificate of Deposit 12 mo mat 3/27/2165% (deleted)	0	25,96
Total Certificates of Deposit	955,770	203,95
Community Foundation of the Ozarks Agency Partner Account	1,670	1,63
GIFTED GARDEN CASH		
DRAWER CASH - GG	300	30
SAFE CASH - GG	200	20
Total GIFTED GARDEN CASH	500	50
INVENTORY		
RAW MATERIAL INVENTORY	14,726	11,78
Total INVENTORY	14,726	11,78
PETTY CASH	150	15
Undeposited Funds	0	2
Total Other Current Assets	972,817	218,03
Total Current Assets	1,184,541	1,053,83
Fixed Assets	1,104,041	1,055,65
ACCUMULATED DEPRECIATION	(822,116)	(789,641
AUTO AND TRUCK		
	206,267	136,71
	399,872	399,87
FURN & FIX ORIGINAL VALUE	19,284	19,28
GH RETAIL STORE	16,505	16,50
GREENHOUSE EQUIPMENT	3,769	2,87

LAND	33,324	33,324
LAND IMPROVEMENT	119,202	119,202
MACHINERY & EQIPMENT	236,730	226,548
OFFICE EQUIPMENT	8,057	5,173
Sewer Equipment	19,354	19,354
SHREDDING EQUIPMENT	45,572	45,572
Total Fixed Assets	285,819	234,775
Other Assets		
CURRENT CAPITAL IMPROVEMENT	71,328	10,190
UTILITY DEPOSITS	554	554
Total Other Assets	71,882	10,744
TOTAL ASSETS	1,542,242	1,299,355
LIABILITIES AND EQUITY		
Llabilities		
Current Liabilities		•
Total Accounts Payable	6,532	3,077
Total Credit Cards	1,901	1,721
Other Current Liabilities		
ACCRUED WAGES	7,631	0
AFLAC DEDUCTIONS PAYABLE	(0)	163
Gift Certificate Payable	(123)	0
Missouri Department of Revenue Payable	316	41
Rock Sales @ 75%	915	0
SALES TAX PAYABLE	3,950	3,535
Total Other Current Liabilities	12,690	3,739
Total Current Liabilities	21,123	8,537
Total Liabilities	21,123	8,537
Equity		
Opening Balance Equity	0	0
Unrestricted Net Assets	1,338,558	1,245,680
Net Income	182,562	45,138
Total Equity	1,521,120	1,290,818
TOTAL LIABILITIES AND EQUITY	1,542,242	1,299,355

Lake Area Industries, Inc. Profit and Loss

	May 2023	YTD
Income		
CONTRACT PACKAGING	24,880	126,664
DOCUMENT SHREDDING	2,957	19,799
FOAM RECYCLING	224	3,922
GREENHOUSE SALES	34,731	55,635
OFF-SITE WORK	4,503	18,399
Total Income	67,294	224,420
Cost of Goods Sold		
CONTRACT LABOR		2,604
Cost of Goods Sold	636	5,704
GG PLANTS & SUPPLIES	20,290	34,771
SHIPPING AND DELIVERY	274	4,632
WAGES-EMPLOYEES	24,161	104,916
Total Cost of Goods Sold	45,361	152,626
Gross Profit	21,934	71,794
Expenses		
ACCTG. & AUDIT FEES		10,525
ALL OTHER EXPENSES	2,506	10,441
Bus Fare		900
CASH OVER/SHORT	(13)	(13)
EQUIP. PURCHASES & MAINTENANCE	1,955	19,677
INSURANCE	4,052	12,157
NON MANUFACTURING SUPPLIES		598
PAYROLL	19,424	96,554
PAYROLL EXP & BENEFITS	8,716	41,747
PROFESSIONAL SERVICES	1,539	7,060
UTILITIES	1,293	9,201
Total Expenses	39,472	208,848
Net Operating Income	(17,538)	(137,054)
Other Income		
INTEREST INCOME	2,909	4,786
MISCELLANEOUS INCOME	42	160
OTHER CONTRIBUTIONS		16,792
SB-40 REVENUE	16,794	191,366
STATE AID	22,833	106,513
Total Other Income	42,578	319,616
Other Expenses		
ALLOCATION NON OPERATING EXPENSES	o	0
Total Other Expenses	0	0
Net Other Income	42,578	319,616
Net Income	25,039	182,562

Lake Area Industries, Inc. Budget vs. Actuals

	laagot	May 2023	1		Total	
	Actual	Budget	over Budget	Actual	Budget	over Budget
Income						
CONTRACT PACKAGING	24,880	15,251	9,629	126,664	76,253	50,411
DOCUMENT SHREDDING	2,957	5,083	(2,127)	19,799	25,417	(5,618)
FOAM RECYCLING	224		224	3,922	0	3,922
GREENHOUSE SALES	34,731	27,567	7,164	55,635	48,807	6,829
Total Income	62,791	47,901	14,890	206,021	150,477	55,544
Cost of Goods Sold						
CONTRACT LABOR			0	2,604	0	2,604
Cost of Goods Sold	636	958	(323)	5,704	4,792	912
GG PLANTS & SUPPLIES	20,290	12,050	8,240	34,771	27,642	7,129
SHIPPING AND DELIVERY	274	94	180	4,632	4,766	(134)
WAGES - TEMPORARY WORKERS		1,500	(1,500)	0	1,900	(1,900)
WAGES-EMPLOYEES	20,143	14,859	5,284	87,008	71,896	15,112
Total Cost of Goods Sold	41,342	29,462	11,880	134,719	110,996	23,723
Gross Profit	21,449	18,439	3,009	71,302	39,481	31,821
Expenses	<u> </u>					
ACCTG. & AUDIT FEES		0	0	10,525	9,750	775
ALL OTHER EXPENSES	2,454	2,720	(266)	10,300	8,917	1,383
Bus Fare		208	(208)	900	1,042	(142)
CASH OVER/SHORT	(13)		(13)	(13)	0	(13)
EQUIP. PURCHASES & MAINTENANCE	1,823	4,553	(2,730)	18,460	22,885	(4,425)
INSURANCE	4,052	2,185	1,868	12,157	10,924	1,234
NON MANUFACTURING SUPPLIES		158	(158)	598	835	(237)
PAYROLL	17,350	18,430		87,627	92,149	(4,522)
PAYROLL EXP & BENEFITS	8,716	9,563		41,747	47,814	(6,068)
PROFESSIONAL SERVICES	1,539	1,615		7,060	8,074	(1,013)
UTILITIES	1,293	1,178		9,201	8,461	740
Total Expenses	37,214			198,562	R	(12,287)
Net Operating Income	(15,765)	(22,171)	Contraction of the second s	(127,260)	(171,369)	44,108
Other Income						
INTEREST INCOME	2,909	253	2,656	4,786	1,680	3,106
MISCELLANEOUS INCOME	42		42	160	0	160
OTHER CONTRIBUTIONS			0	16,792	0	
SB-40 REVENUE	14,001	11,174	2,827	179,194	53,178	126,017
STATE AID	19,135	LOUGH PART I		91,462	71,998	and the other second
Total Other Income	36,087			292,394	2 C A 26 C A 21 C	
Other Expenses			-,			
ALLOCATION NON OPERATING EXPENSES	(4,231)	(12,041)	7,810	(24,027)	(63,851)	39,823
Total Other Expenses	(4,231)	(12,041)	7,810	(24,027)	(63,851)	39,823
Net Other Income	40,318	38,613	1,705	316,422	190,706	125,716
Net Income	24,553	16,442	8,111	189,161	19,337	169,824

Lake Area Industries, Inc. Statement of Cash Flows May 2023

	Total
OPERATING ACTIVITIES	
Net Income	25,039
Adjustments to reconcile Net Income to Net Cash provided by operations:	
ACCOUNTS RECEIVABLE	5,724
Certificates of Deposit:2024 01.08 CD- Heritage - 4.184%	(2,551
INVENTORY: GG PLANT & SUPPLIES INVEN	16,299
INVENTORY:RAW MATERIAL INVENTORY	(5,185)
Accounts Payable	(8,449)
CBOLO CC - 5044 Natalie	596
CBOLO CC - 9051 Lillie	(429)
Sam's Club Mastercard- 2148	0
AFLAC DEDUCTIONS PAYABLE	(0)
Gift Certificate Payable	(125
Missouri Department of Revenue Payable	220
Rock Sales @ 75%	915
SALES TAX PAYABLE	2,361
Total Adjustments to reconcile Net Income to Net Cash provided by operations:	9,377
Net cash provided by operating activities	34,417
INVESTING ACTIVITIES	
CURRENT CAPITAL IMPROVEMENT	(3,235)
Net cash provided by investing activities	(3,235)
Net cash increase for period	31,182
Cash at beginning of period	120,368
Cash at end of period	151,550

		A/R Ag	a Indu Jing Su	umma		
1.00		As c	of May 31	, 2023		
	Current	1 - 30	31 - 60	61 - 90	91 and over	Total
TOTAL	\$ 54,852	\$ 4,803	\$ 150	\$ 134	\$ 235	\$ 60,175

	Lak	ke Are	a Indu	stries	s, Inc.	
			ing S		ry	
		As o	of May 31	, 2023		
	Current	1 - 30	31 - 60	61 - 90	91 and over	Total
TOTAL	\$ 2,207	\$ 4,325	\$0	\$0	\$0	\$ 6,532

Lake Area Industries, Inc. Statement of Cash Flows January - May, 2023

	Total
OPERATING ACTIVITIES	
Net Income	182,562
Adjustments to reconcile Net Income to Net Cash provided by operations:	
ACCOUNTS RECEIVABLE	(705
Certificates of Deposit:2023 06.27 CD OakStar45%	(29
Certificates of Deposit:2023 09.30 CD Central Bank 4.78%	(125,000
Certificates of Deposit:2023 10.22 CD OakStar - 3.25%	(421
Certificates of Deposit:2024 01.06 CD OakStar - 4.05%	(290
Certificates of Deposit:2024 01.08 CD- Heritage - 4.184%	(252,551
Certificates of Deposit:2024 10.07 CD Edward Jones - 5% #1	(125,000
Certificates of Deposit:2024 10.07 CD Edward Jones - 5% #2	(125,000
Certificates of Deposit:2024 10.15 CD Edward Jones - 4.75%	(7,000
Certificates of Deposit:2025 04.07 CD Edward Jones - 4.9% #1	(118,000
Certificates of Deposit:2025 04.07 CD Edward Jones - 4.9% #2	(118,000
Certificates of Deposit:2025 04.14 CD Edward Jones - 4.7%	(7,000
Certificates of Deposit:Certificate of Deposit 12 mo mat 3/18/2275% (deleted)	101,094
Certificates of Deposit:Certificate of Deposit 12 mo mat 3/27/2165% (deleted)	26,05
INVENTORY: GG PLANT & SUPPLIES INVEN	(
INVENTORY:RAW MATERIAL INVENTORY	(640
Accounts Payable	(58,686
CBOLO CC - 5044 Natalie	(920
CBOLO CC - 9051 Lillie	(197
Sam's Club Mastercard- 2148	(224
AFLAC DEDUCTIONS PAYABLE	(0
Gift Certificate Payable	(148
Missouri Department of Revenue Payable	238
Rock Sales @ 75%	91
SALES TAX PAYABLE	3,950
Total Adjustments to reconcile Net Income to Net Cash provided by operations:	(807,558
Net cash provided by operating activities	(624,996
NVESTING ACTIVITIES	
GREENHOUSE EQUIPMENT	(899
CURRENT CAPITAL IMPROVEMENT	(71,328
let cash provided by investing activities	(72,228
Net cash increase for period	(697,223
Cash at beginning of period	848,77
Cash at end of period	151,55

Support Coordination Report



CAMDEN COUNTY SB40 BOARD OF DIRECTORS SUPPORT COORDINATION REPORT

May 2023

Client Caseloads

- Number of Caseloads as of May 31st, 2023: 325
- Budgeted Number of Caseloads: 310
- Pending Number of New Intakes: 8
- Medicaid Eligibility: 89.85%

Caseload Counts

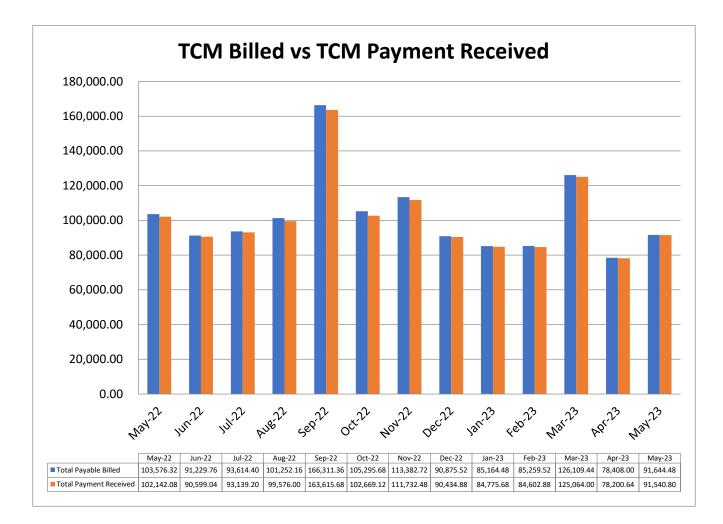
Emily Breckenridge – 42 Nicole Bundick – 28 Daniel Burrows – 40 Elizabeth Chambers – 42 Stephanie Enoch – 40 Robyne Gerstner – 27 Ryan Johnson – 40 Jennifer Lyon – 11 Mary Petersen – 5 Patricia Strouse – 40 Rebecca West - 10 Agency Economic Report (Unaudited)

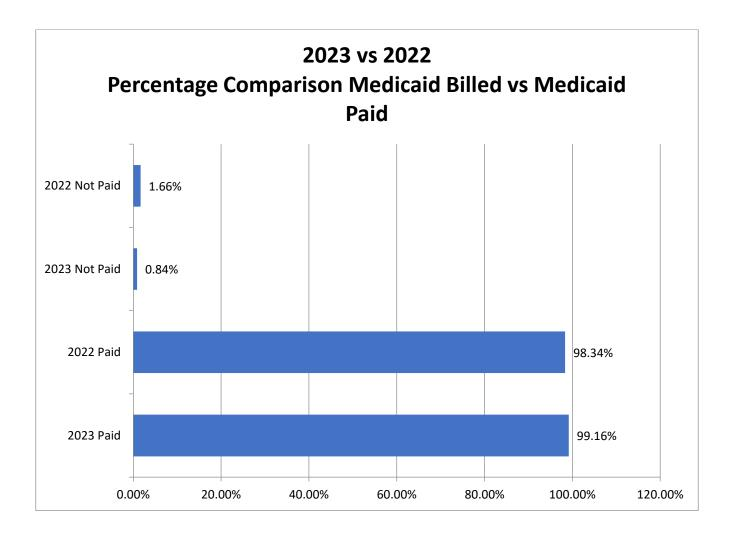


CAMDEN COUNTY SB40 BOARD OF DIRECTORS AGENCY ECONOMIC REPORT

May 2023

Medicaid Targeted Case Management Income





Budget vs. Actuals: FY 2023 - FY23 P&L Departments

	May 2					
		SB 40 Ta	x	Services		
	Actual	Budget	Variance	Actual	Budget	Variance
Income						
4000 SB 40 Tax Income	8,384	14,516	(6,132)			0
4500 Services Income			0	112,302	104,481	7,821
Total Income	8,384	14,516	(6,132)	112,302	104,481	7,821
Gross Profit	8,384	14,516	(6,132)	112,302	104,481	7,821
Expenses						
5000 Payroll & Benefits			0	86,852	79,676	7,176
5100 Repairs & Maintenance			0	5	200	(195)
5500 Contracted Business Services			0	8,319	9,595	(1,276)
5600 Presentations/Public Meetings			0	53	150	(97)
5700 Office Expenses			0	2,574	5,175	(2,601)
5800 Other General & Administrative			0	2,039	1,545	494
5900 Utilities			0	969	825	144
6100 Insurance			0	2,085	2,100	(16)
6700 Partnership for Hope	2,289	5,900	(3,611)			0
6900 CCDDR Services	19,364	20,156	(792)			0
7100 Housing Programs	552	1,376	(824)			0
7200 Children's Programs	24,196	29,550	(5,354)			0
7300 Sheltered Employment Programs	15,805	23,500	(7,695)			0
7500 Community Employment Programs		1,200	(1,200)			0
7900 Special/Additional Needs		2,062	(2,062)			0
Total Expenses	62,205	83,744	(21,539)	102,896	99,266	3,630
Net Operating Income	(53,821)	(69,228)	15,407	9,405	5,215	4,190
Other Expenses						
8500 Depreciation			0	4,023	4,850	(827)
Total Other Expenses	0	0	0	4,023	4,850	(827)
Net Other Income	0	0	0	(4,023)	(4,850)	827
Net Income	(53,821)	(69,228)	15,407	5,382	365	5,017

May 2023

Budget Variance Report

<u>Total Income:</u> In May, SB 40 Tax Program income was lower than projected, and Services Program income was higher than projected. CCDDR has been filling its vacant Support Coordinator positions quicker than anticipated; therefore, Medicaid billing is higher than expected as well as net income.

<u>Total Expenses:</u> In May, overall SB 40 Tax Program expenses were lower than budgeted expectations in all categories. Overall Services Program expenses were slightly higher than budgeted expectations. The overage was mainly because CCDDR has been filling its vacant Support Coordinator positions quicker than anticipated (Payroll & Benefits). Overages in the Other General & Administrative and Utilities expense categories were nominal. It should be noted CCDDR had not received reimbursement from OATS for the Keystone utilities usage at the time this report was created.

Budget vs. Actuals: FY 2023 - FY23 P&L Departments

	inuary - w		_		0	
		SB 40 Tax			Services	
	Actual	Budget	Variance	Actual	Budget	Variance
Income						
4000 SB 40 Tax Income	1,036,381	996,951	39,430			0
4500 Services Income			0	568,595	557,859	10,736
Total Income	1,036,381	996,951	39,430	568,595	557,859	10,736
Gross Profit	1,036,381	996,951	39,430	568,595	557,859	10,736
Expenses						
5000 Payroll & Benefits			0	451,247	466,162	(14,915)
5100 Repairs & Maintenance			0	2,518	1,000	1,518
5500 Contracted Business Services			0	41,573	46,535	(4,962)
5600 Presentations/Public Meetings			0	897	750	147
5700 Office Expenses			0	15,415	25,875	(10,460)
5800 Other General & Administrative			0	15,643	12,025	3,618
5900 Utilities			0	5,104	4,125	979
6100 Insurance			0	10,423	10,500	(78)
6700 Partnership for Hope	12,458	29,500	(17,042)			0
6900 CCDDR Services	99,394	100,781	(1,387)			0
7100 Housing Programs	9,776	10,621	(845)			0
7200 Children's Programs	108,413	147,750	(39,337)			0
7300 Sheltered Employment Programs	80,051	117,500	(37,449)			0
7500 Community Employment Programs		6,000	(6,000)			0
7900 Special/Additional Needs	2,491	11,570	(9,079)			0
Total Expenses	312,583	423,722	(111,139)	542,819	566,972	(24,153)
Net Operating Income	723,798	573,229	150,569	25,776	(9,113)	34,889
Other Expenses						
8500 Depreciation			0	20,072	24,250	(4,178)
Total Other Expenses	0	0	0	20,072	24,250	(4,178)
Net Other Income	0	0	0	(20,072)	(24,250)	4,178
Net Income	723,798	573,229	150,569	5,704	(33,363)	39,067

January - May, 2023

Budget Variance Report

<u>Total Income</u>: As of May, YTD SB 40 Tax Program income was slightly higher than projected, and YTD Services Program income was slightly higher than projected.

<u>Total Expenses:</u> As of May, overall YTD SB 40 Tax Program expenses were lower than budgeted in all categories. Overall YTD Services Program expenses were also slightly lower than budgeted. There were overages in Repairs & Maintenance expenses because HVAC preventive maintenance for all CCDDR-owned buildings (straight-line budgeted across all months) was paid in the first quarter, Presentations/Public Meetings expenses because CCDDR aggressively advertised for its open Support Coordinator positions, Other General & Administrative expenses because the Evers CPA final invoice for the 2021 Audit was not budgeted to be paid in 2023 (originally budgeted to be paid in 2022), and Utilities because CCDDR had not received all reimbursement from OATS for previous months' Keystone utilities usage at the time this report was created. It should be noted the HVAC preventive maintenance contract for 2023 increased and was higher than originally anticipated.

Balance Sheet

As of May 31, 2023

As of May 31, 2023		
	SB 40	Comilao
	Tax	Service
ASSETS		
Current Assets Bank Accounts		
1000 Bank Accounts		
1005 SB 40 Tax Bank Accounts		
	0	0
1010 SB 40 Tax Account (County Tax Funds) - First Nat'l Bank 1015 SB 40 Tax Reserve Account (County Tax Funds) - Central Bank	0	0
	0	
1020 SB 40 Tax Certificate of Deposit 1025 SB 40 Tax - Bank of Sullivan	-	0
1025 SB 40 Tax - Bank of Sullivan	0	0
	-	
1035 Heritage SB 40 Tax Account	1,562,672	
Total 1005 SB 40 Tax Bank Accounts	1,562,672	0
1050 Services Bank Accounts	0	0
1055 Services Account - Oak Star Bank (Formerly 1st Nat'l Bank)	0	0
1060 Services Certificate of Deposit		0
1075 Services Account - Bank of Sullivan	0	0
1080 Heritage Services Account		267,97
Total 1050 Services Bank Accounts	0	267,97 [.]
Total 1000 Bank Accounts	1,562,672	267,97 [.]
Total Bank Accounts	1,562,672	267,97 [,]
Accounts Receivable		
1200 Services		
1210 Medicaid Direct Service		47,762
1215 Non-Medicaid Direct Service		11,842
1220 Ancillary Services		8,314
Total 1200 Services	0	67,918
1300 Property Taxes		
1310 Property Tax Receivable	1,086,958	
1315 Allowance for Doubtful Accounts	(23,707)	
Total 1300 Property Taxes	1,063,251	0
Total Accounts Receivable	1,063,251	67,918
Other Current Assets		
1389 BANK ERROR Claim Confirmations (A/R)	0	0
1399 TCM Remittance Advices (In-Transit Payments)	0	0
1400 Other Current Assets		
1410 Other Deposits	0	
1430 Deferred Outflows Related to Pensions		110,904
1435 Net Pension Asset (Liability)		24,997
Total 1400 Other Current Assets	0	135,90 [.]
1450 Prepaid Expenses		0
1455 Prepaid-Insurance	0	26,950
Total 1450 Prepaid Expenses	0	26,950
Total Other Current Assets	0	162,85 [,]
Total Current Assets	2,625,923	498,740
Fixed Assets	_,,.	

	1	,
1500 Fixed Assets		
1510 100 Third Street Land		47,400
1511 Keystone Land		14,650
1520 100 Third Street Building		431,091
1521 Keystone		163,498
1525 Accumulated Depreciation - 100 Third Street		(193,849)
1526 Accumulated Depreciation - Keystone		(38,800)
1530 100 Third Street Remodeling		164,157
1531 Keystone Remodeling		132,971
1532 Osage Beach Office Remodeling (Leased Space)		4,225
1535 Acc Dep - Remodeling - 100 Third Street		(89,319)
1536 Acc Dep - Remodeling - Keystone		(24,821)
1537 Acc Dep - Remodeling - Osage Beach Office		(4,219)
1540 Equipment		138,114
1545 Accumulated Depreciation - Equipment		(106,508)
1550 Vehicles		0
1555 Accumulated Depreciation - Vehicles		0
Total 1500 Fixed Assets	0	638,590
Total Fixed Assets	0	638,590
TOTAL ASSETS	2,625,923	1,137,330
LIABILITIES AND EQUITY		
Liabilities		
Current Liabilities		
Accounts Payable		
1900 Accounts Payable	45,855	6,215
Total Accounts Payable	45,855	6,215
Other Current Liabilities		
2000 Current Liabilities		
2004 Medicaid Payable		0
2005 Accrued Accounts Payable	0	0
2006 DMH Payable	0	
2007 Non-Medicaid Payable	0	
2008 Ancillary Services Payable	0	
2008 Ancillary Services Payable 2010 Accrued Payroll Expense	0	0
	-	0 (2,157)
2010 Accrued Payroll Expense	0	
2010 Accrued Payroll Expense 2015 Accrued Compensated Absences	0	
2010 Accrued Payroll Expense 2015 Accrued Compensated Absences 2025 Prepaid Services	0 0 0	(2,157)
2010 Accrued Payroll Expense 2015 Accrued Compensated Absences 2025 Prepaid Services 2030 Deposits	0 0 0 0	(2,157)
2010 Accrued Payroll Expense 2015 Accrued Compensated Absences 2025 Prepaid Services 2030 Deposits 2050 Prepaid Tax Revenue	0 0 0 0 0	(2,157)
2010 Accrued Payroll Expense 2015 Accrued Compensated Absences 2025 Prepaid Services 2030 Deposits 2050 Prepaid Tax Revenue 2055 Deferred Inflows - Property Taxes	0 0 0 0 0	(2,157) 0
2010 Accrued Payroll Expense 2015 Accrued Compensated Absences 2025 Prepaid Services 2030 Deposits 2050 Prepaid Tax Revenue 2055 Deferred Inflows - Property Taxes 2060 Payroll Tax Payable	0 0 0 0 995,733	(2,157) 0 0
2010 Accrued Payroll Expense 2015 Accrued Compensated Absences 2025 Prepaid Services 2030 Deposits 2050 Prepaid Tax Revenue 2055 Deferred Inflows - Property Taxes 2060 Payroll Tax Payable 2061 Federal W / H Tax Payable	0 0 0 0 995,733 0	(2,157) 0 0 0
2010 Accrued Payroll Expense 2015 Accrued Compensated Absences 2025 Prepaid Services 2030 Deposits 2050 Prepaid Tax Revenue 2055 Deferred Inflows - Property Taxes 2060 Payroll Tax Payable 2061 Federal W / H Tax Payable 2062 Social Security Tax Payable	0 0 0 0 995,733 0 0	(2,157) 0 0 0 317
2010 Accrued Payroll Expense 2015 Accrued Compensated Absences 2025 Prepaid Services 2030 Deposits 2050 Prepaid Tax Revenue 2055 Deferred Inflows - Property Taxes 2060 Payroll Tax Payable 2061 Federal W / H Tax Payable 2062 Social Security Tax Payable 2063 Medicare Tax Payable	0 0 0 0 995,733 0 0 0	(2,157) 0 0 0 317 0
2010 Accrued Payroll Expense 2015 Accrued Compensated Absences 2025 Prepaid Services 2030 Deposits 2050 Prepaid Tax Revenue 2055 Deferred Inflows - Property Taxes 2060 Payroll Tax Payable 2061 Federal W / H Tax Payable 2062 Social Security Tax Payable 2063 Medicare Tax Payable 2064 MO State W / H Tax Payable	0 0 0 0 995,733 0 0 0	(2,157) 0 0 0 317 0 (37)
2010 Accrued Payroll Expense 2015 Accrued Compensated Absences 2025 Prepaid Services 2030 Deposits 2050 Prepaid Tax Revenue 2055 Deferred Inflows - Property Taxes 2060 Payroll Tax Payable 2061 Federal W / H Tax Payable 2062 Social Security Tax Payable 2063 Medicare Tax Payable 2064 MO State W / H Tax Payable 2065 FFCRA Federal W/H Tax Credit	0 0 0 0 995,733 0 0 0	(2,157) 0 0 0 317 0 (37) (3)
2010 Accrued Payroll Expense 2015 Accrued Compensated Absences 2025 Prepaid Services 2030 Deposits 2050 Prepaid Tax Revenue 2055 Deferred Inflows - Property Taxes 2060 Payroll Tax Payable 2061 Federal W / H Tax Payable 2062 Social Security Tax Payable 2063 Medicare Tax Payable 2064 MO State W / H Tax Payable 2065 FFCRA Federal W/H Tax Credit 2066 FFCRA Health Insurance Credit	0 0 0 0 995,733 0 0 0 0 0	(2,157) 0 0 0 317 0 (37) (3) 0
2010 Accrued Payroll Expense 2015 Accrued Compensated Absences 2025 Prepaid Services 2030 Deposits 2030 Deposits 2050 Prepaid Tax Revenue 2055 Deferred Inflows - Property Taxes 2060 Payroll Tax Payable 2061 Federal W / H Tax Payable 2062 Social Security Tax Payable 2063 Medicare Tax Payable 2064 MO State W / H Tax Payable 2065 FFCRA Federal W/H Tax Credit 2066 FFCRA Health Insurance Credit Total 2060 Payroll Tax Payable	0 0 0 0 995,733 0 0 0 0 0	(2,157) 0 0 0 317 0 (37) (3) 0
2010 Accrued Payroll Expense 2015 Accrued Compensated Absences 2025 Prepaid Services 2030 Deposits 2050 Prepaid Tax Revenue 2055 Deferred Inflows - Property Taxes 2060 Payroll Tax Payable 2061 Federal W / H Tax Payable 2062 Social Security Tax Payable 2063 Medicare Tax Payable 2064 MO State W / H Tax Payable 2065 FFCRA Federal W/H Tax Credit 2066 FFCRA Health Insurance Credit Total 2060 Payroll Tax Payable 2070 Payroll Clearing	0 0 0 0 995,733 0 0 0 0 0 0	(2,157) 0 0 317 0 (37) (3) 0 277
2010 Accrued Payroll Expense 2015 Accrued Compensated Absences 2025 Prepaid Services 2030 Deposits 2050 Prepaid Tax Revenue 2055 Deferred Inflows - Property Taxes 2060 Payroll Tax Payable 2061 Federal W / H Tax Payable 2062 Social Security Tax Payable 2063 Medicare Tax Payable 2063 Medicare Tax Payable 2065 FFCRA Federal W/H Tax Credit 2066 FFCRA Health Insurance Credit Total 2060 Payroll Tax Payable 2070 Payroll Clearing 2071 Pre-tax W / H	0 0 0 0 995,733 0 0 0 0 0 0 0 0	(2,157) 0 0 0 317 0 (37) (3) 0 277 242

2075 Dental Insurance W / H	0	442
2076 Savings W / H		0
2078 Misc W / H		0
2079 Other W / H		0
Total 2070 Payroll Clearing	0	1,090
2090 Deferred Inflows		82,480
2091 Computer Lease Liability		43,622
2092 Current Portion of Lease Payable		15,878
2093 Less Current Portion of Lease Payable		(15,878)
Total 2000 Current Liabilities	995,733	125,312
Total Other Current Liabilities	995,733	125,312
Total Current Liabilities	1,041,588	131,527
Total Liabilities	1,041,588	131,527
Equity		
3000 Restricted SB 40 Tax Fund Balances		
3001 Operational	0	
3005 Operational Reserves	200,000	
3010 Transportation	72,000	
3015 New Programs	0	
3025 Housing	12,000	
3030 Special Needs	12,559	
3035 Childrens Programs	0	
3040 Sheltered Workshop	2,874	
3045 Traditional Medicaid Match	0	
3050 Partnership for Hope Match	0	
3055 Building/Remodeling/Expansion	440,000	
3065 Legal	0	
3070 TCM	52,587	
3075 Community Resource	0	
Total 3000 Restricted SB 40 Tax Fund Balances	792.020	0
3500 Restricted Services Fund Balances		
3501 Operational		140,857
3505 Operational Reserves		100,000
3510 Transportation		0
3515 New Programs		0
3530 Special Needs		0
3550 Partnership for Hope Match		0
3555 Building/Remodeling/Expansion		60,000
3560 Sponsorships		0
3565 Legal		0
3575 Community Resources		0
3599 Other		638,590
Total 3500 Restricted Services Fund Balances	0	939,447
3900 Unrestricted Fund Balances	(28,359)	6,498
3950 Prior Period Adjustment	0	0
3999 Clearing Account	111,175	39,856
Net Income	723,798	5,704
Total Equity	1,598,633	991,506
TOTAL LIABILITIES AND EQUITY	2,640,221	1,123,032

Statement of Cash Flows

May 2023

May 2023	·	
	SB 40	
	Тах	Services
OPERATING ACTIVITIES		
Net Income	(53,821)	5,382
Adjustments to reconcile Net Income to Net Cash provided by operations:		
1210 Services:Medicaid Direct Service		30,439
1215 Services:Non-Medicaid Direct Service		0
1220 Services:Ancillary Services		0
1455 Prepaid Expenses:Prepaid-Insurance		3,123
1525 Fixed Assets: Accumulated Depreciation - 100 Third Street		898
1526 Fixed Assets: Accumulated Depreciation - Keystone		366
1535 Fixed Assets:Acc Dep - Remodeling - 100 Third Street		723
1536 Fixed Assets:Acc Dep - Remodeling - Keystone		481
1537 Fixed Assets: Acc Dep - Remodeling - Osage Beach Office		0
1545 Fixed Assets: Accumulated Depreciation - Equipment		1,555
1900 Accounts Payable	44,794	(4,367)
2007 Current Liabilities:Non-Medicaid Payable	(11,842)	
2008 Current Liabilities: Ancillary Services Payable	(8,314)	
2061 Current Liabilities:Payroll Tax Payable:Federal W / H Tax Payable		0
2062 Current Liabilities:Payroll Tax Payable:Social Security Tax Payable		0
2063 Current Liabilities:Payroll Tax Payable:Medicare Tax Payable		0
2064 Current Liabilities:Payroll Tax Payable:MO State W / H Tax Payable		0
2071 Current Liabilities:Payroll Clearing:Pre-tax W / H		(30)
2072 Current Liabilities:Payroll Clearing:Post-tax W / H		(44)
2073 Current Liabilities:Payroll Clearing:Vision Insurance W / H		(6)
2075 Current Liabilities:Payroll Clearing:Dental Insurance W / H		410
Total Adjustments to reconcile Net Income to Net Cash provided by operations:	24,638	33,547
Net cash provided by operating activities	(29,183)	38,930
INVESTING ACTIVITIES		
1531 Fixed Assets:Keystone Remodeling		(2,500)
Net cash provided by investing activities	0	(2,500)
FINANCING ACTIVITIES		() /
3501 Restricted Services Fund Balances:Operational		(18,230)
3599 Restricted Services Fund Balances:Other		(1,523)
3999 Clearing Account		1,523
Net cash provided by financing activities	0	(18,230)
Net cash increase for period	(29,183)	18,200
Cash at beginning of period	1,591,856	249,772
Cash at end of period	1,562,672	267,971

Statement of Cash Flows

January - May, 2023

January - May, 2023		-
	SB 40 Tax	Services
OPERATING ACTIVITIES	Tux	
Net Income	723,798	5,704
Adjustments to reconcile Net Income to Net Cash provided by operations:	,	-,
1210 Services:Medicaid Direct Service		3,102
1215 Services:Non-Medicaid Direct Service		10,532
1220 Services:Ancillary Services		5,538
1455 Prepaid Expenses:Prepaid-Insurance		2,880
1525 Fixed Assets:Accumulated Depreciation - 100 Third Street		4,491
1526 Fixed Assets:Accumulated Depreciation - Keystone		1,830
1535 Fixed Assets:Acc Dep - Remodeling - 100 Third Street		3,615
1536 Fixed Assets:Acc Dep - Remodeling - Keystone		2,363
1537 Fixed Assets:Acc Dep - Remodeling - Osage Beach Office		0
1545 Fixed Assets:Accumulated Depreciation - Equipment		7,773
1555 Fixed Assets:Accumulated Depreciation - Vehicles		(6,740)
1900 Accounts Payable	17,932	2,232
2007 Current Liabilities:Non-Medicaid Payable	(11,187)	2,202
2008 Current Liabilities:Ancillary Services Payable	(6,926)	
2061 Current Liabilities:Payroll Tax Payable:Federal W / H Tax Payable	(0,020)	0
2062 Current Liabilities:Payroll Tax Payable:Social Security Tax Payable		0
2063 Current Liabilities:Payroll Tax Payable:Medicare Tax Payable		0
2064 Current Liabilities:Payroll Tax Payable:MO State W / H Tax Payable		0
2071 Current Liabilities:Payroll Clearing:Pre-tax W / H		(35)
2072 Current Liabilities:Payroll Clearing:Post-tax W / H		(29)
2073 Current Liabilities:Payroll Clearing:Vision Insurance W / H		176
2075 Current Liabilities:Payroll Clearing:Dental Insurance W / H		663
2078 Current Liabilities:Payroll Clearing:Misc W / H		224
Total Adjustments to reconcile Net Income to Net Cash provided by operations:	(181)	38,614
Net cash provided by operating activities	723,617	44,319
INVESTING ACTIVITIES		
1531 Fixed Assets:Keystone Remodeling 1550 Fixed Assets:Vehicles		<mark>(2,500)</mark> 6,740
Net cash provided by investing activities	0	4,240
FINANCING ACTIVITIES		
3010 Restricted SB 40 Tax Fund Balances:Transportation	(83,000)	
3025 Restricted SB 40 Tax Fund Balances:Housing	12,000	
3030 Restricted SB 40 Tax Fund Balances:Special Needs	12,559	
3040 Restricted SB 40 Tax Fund Balances:Sheltered Workshop	(114,126)	
3055 Restricted SB 40 Tax Fund Balances:Building/Remodeling/Expansion	180,797	
3070 Restricted SB 40 Tax Fund Balances:TCM	52,587	
3501 Restricted Services Fund Balances:Operational		94,514
3505 Restricted Services Fund Balances: Operational Reserves		(43,945)
3555 Restricted Services Fund Balances:Building/Remodeling/Expansion		(66,055)
3599 Restricted Services Fund Balances:Other		(17,572)
3900 Unrestricted Fund Balances	(174,943)	(75,664)
3999 Clearing Account		17,572
Net cash provided by financing activities	(114,126)	(91,150)
Net cash increase for period	609,491	(42,591)
Cash at beginning of period	953,181	310,563
Cash at end of period	1,562,672	267,971

Check Detail - SB 40 Tax Account

May 2023

1035 Heritage SB 40 Tax Account

Date	Transaction Type	Num	Name	Amount
05/11/2023	Bill Payment (Check)	1137	Bankcard Center	(109.95)
05/11/2023	Bill Payment (Check)	1138	I Wonder Y Preschool	(488.83)
05/11/2023	Bill Payment (Check)	1139	Lake Area Industries	(14,763.79)
05/22/2023	Bill Payment (Check)	1140	Camden County Senate Bill 40 Board	(20,156.00)
05/22/2023	Bill Payment (Check)	1141	DMH Local Tax Matching Fund	(2,288.52)
05/22/2023	Bill Payment (Check)	1142	Revelation Construction & Development, LLC	(552.00)

Check Detail - Services Account

	1080 Heritage Services Account					
Date	Transaction Type	Num	Name	Amount		
05/01/2023	Bill Payment (Check)	1546	Aflac	(792.12)		
05/01/2023	Bill Payment (Check)	1547	Charter Business / Spectrum	(599.87)		
05/01/2023	Bill Payment (Check)	1548	Globe Life Liberty National Division	(72.86)		
05/01/2023	Expense	8427870 - QTR 1	Mo Division Of Employment Security	(2,128.16)		
05/05/2023	Bill Payment (Check)	1549	Ameren Missouri	(151.50)		
05/05/2023	Bill Payment (Check)	1550	Camden County PWSD #2	(47.69)		
05/05/2023	Bill Payment (Check)	1551	Connie L Baker	(80.94)		
05/05/2023	Bill Payment (Check)	1552	Cornell ILR-AR	(650.00)		
05/05/2023	Bill Payment (Check)	1553	Direct Service Works	(1,195.00)		
05/05/2023	Bill Payment (Check)	1554	Elizabeth L Chambers	(203.27)		
05/05/2023	Bill Payment (Check)	1555	Happy Maids Cleaning Services LLC	(60.00)		
05/05/2023	Bill Payment (Check)	1556	Jennifer Lyon	(183.28)		
05/05/2023	Bill Payment (Check)	1557	LaClede Electric Cooperative	(435.15)		
05/05/2023	Bill Payment (Check)	1558	Lori Cornwell	(94.63)		
05/05/2023	Bill Payment (Check)	1559	Mary P Petersen	(129.14)		
05/05/2023	Bill Payment (Check)	1560	MSW Interactive Designs LLC	(35.00)		
05/05/2023	Bill Payment (Check)	1561	Myrna Blaine	(85.11)		
05/05/2023	Bill Payment (Check)	1562	Nicole Bundick	(122.00)		
05/05/2023	Bill Payment (Check)	1563	Nicole M Whittle	(50.00)		
05/05/2023	Bill Payment (Check)	1564	Patricia L. Strouse	(148.77)		
05/05/2023	Bill Payment (Check)	1565	Robyne Gerstner	(137.11)		
05/05/2023	Bill Payment (Check)	1566	Ryan Johnson	(173.70)		
05/05/2023	Bill Payment (Check)	1567	VERIZON	(225.36)		
05/11/2023	Bill Payment (Check)	1569	All American Termite & Pest Control	(44.00)		
05/11/2023	Bill Payment (Check)	1570	AT&T	(117.50)		
05/11/2023	Bill Payment (Check)	1571	Conaway Contracting	(2,500.00)		
05/11/2023	Bill Payment (Check)	1572	Daniel Burrows	(121.76)		
05/11/2023	Bill Payment (Check)	1573	Happy Maids Cleaning Services LLC	(120.00)		
05/11/2023	Bill Payment (Check)	1574	SUMNERONE	(2,558.90)		
05/11/2023	Bill Payment (Check)	1575	Bankcard Center	(1,229.14)		
05/11/2023	Bill Payment (Check)	1576	Eddie L Thomas	(50.00)		
05/11/2023	Bill Payment (Check)	1577	Evers & Company, CPA's, LLC	(4,145.00)		

Page - 10 - of 12

05/11/2023	Bill Payment (Check)	1578	Staples Advantage	(103.36)
05/12/2023	Bill Payment (Check)	1568	Rebecca West	(1,162.16)
05/12/2023	Expense	05/12/2023	Connie L Baker	(1,519.07)
05/12/2023	Expense	05/12/2023	Rachel K Baskerville	(1,554.55)
05/12/2023	Expense	05/12/2023	Myrna Blaine	(832.93)
05/12/2023	Expense	05/12/2023	Jeanna K Booth	(1,855.45)
05/12/2023	Expense	05/12/2023	Emily J Breckenridge	(1,451.47)
05/12/2023	Expense	05/12/2023	Daniel Burrows	(1,361.62)
05/12/2023	Expense	05/12/2023	Elizabeth L Chambers	(1,229.30)
05/12/2023	Expense	05/12/2023	Lori Cornwell	(1,905.86)
05/12/2023	Expense	05/12/2023	Stephanie E Enoch	(842.74)
05/12/2023	Expense	05/12/2023	Robyne Gerstner	(1,351.42)
05/12/2023	Expense	05/12/2023	Ryan Johnson	(1,865.26)
05/12/2023	Expense	05/12/2023	Jennifer Lyon	(1.803.29)
05/12/2023	Expense	05/12/2023	Mary P Petersen	(1,693.18)
05/12/2023	Expense	05/12/2023	Linda Simms	(651.43)
05/12/2023	Expense	05/12/2023	Patricia L. Strouse	(1,153.53)
05/12/2023	Expense	05/12/2023	Eddie L Thomas	(3,008.83)
05/12/2023	Expense	05/12/2023	ADP TAX	(9,264.09)
	•			
05/12/2023	Expense	05/12/2023	Nicole M Whittle	(1,845.09)
05/12/2023	Expense	05/12/2023	Nicole Bundick	(1,469.22)
05/22/2023	Bill Payment (Check)	1579	All Seasons Services	(805.00)
05/22/2023	Bill Payment (Check)	1580	Bryan Cave Leighton Paisner LLP	(1,610.00)
05/22/2023	Bill Payment (Check)	1581	City Of Camdenton	(25.08)
05/22/2023	Bill Payment (Check)	1582	Happy Maids Cleaning Services LLC	(60.00)
05/22/2023	Bill Payment (Check)	1583	Lake Area Industries	(50.00)
05/22/2023	Bill Payment (Check)	1584	Office Business Equipment	(48.99)
05/22/2023	Bill Payment (Check)	1585	SUMNERONE	(79.98)
05/24/2023	Bill Payment (Check)	1586	AT&T	(138.39)
05/25/2023	Bill Payment (Check)	1587	Camdenton Area Chamber Of Commerce	(125.00)
05/25/2023	Bill Payment (Check)	1588	Delta Dental of Missouri	(605.63)
05/25/2023	Bill Payment (Check)	1589	Emily J Breckenridge	(321.32)
05/25/2023	Bill Payment (Check)	1590	GFL Environmental	(62.50)
05/25/2023	Bill Payment (Check)	1591	Globe Life Liberty National Division	(72.86)
05/25/2023	Bill Payment (Check)	1592	Happy Maids Cleaning Services LLC	(120.00)
05/25/2023	Bill Payment (Check)	1593	Lake Area Industries	(25.00)
05/25/2023	Bill Payment (Check)	1594	Lake Regional Health System	(1,300.00)
05/25/2023	Bill Payment (Check)	1595	MO Consolidated Health Care	(13,559.10)
05/25/2023	Bill Payment (Check)	1596	Principal Life Insurance Company	(224.64)
05/25/2023	Bill Payment (Check)	1597	Summit Natural Gas of Missouri, Inc.	(113.76)
05/25/2023	Bill Payment (Check)	1598	SUMNERONE	(1,696.92)
05/26/2023	Expense	05/26/2023	Connie L Baker	(1,476.25)
05/26/2023	Expense	05/26/2023	Rachel K Baskerville	(1,554.54)
05/26/2023	Expense	05/26/2023	Myrna Blaine	(727.25)
05/26/2023	Expense	05/26/2023	Jeanna K Booth	(1,855.45)
05/26/2023	Expense	05/26/2023	Emily J Breckenridge	(1,550.88)
05/26/2023	Expense	05/26/2023	Nicole Bundick	(1,397.30)
05/26/2023	Expense	05/26/2023	Daniel Burrows	(1,353.90)
05/26/2023	Expense	05/26/2023	Elizabeth L Chambers	(1,292.81)
05/26/2023	Expense	05/26/2023	Lori Cornwell	(1,292.81)

05/26/2023	Expense	05/26/2023	Stephanie E Enoch	(1,562.35)
05/26/2023	Expense	05/26/2023	Robyne Gerstner	(1,475.21)
05/26/2023	Expense	05/26/2023	Ryan Johnson	(1,865.26)
05/26/2023	Expense	05/26/2023	Jennifer Lyon	(1,803.28)
05/26/2023	Expense	05/26/2023	Mary P Petersen	(1,693.19)
05/26/2023	Expense	05/26/2023	Linda Simms	(1,347.15)
05/26/2023	Expense	05/26/2023	Patricia L. Strouse	(1,153.52)
05/26/2023	Expense	05/26/2023	Eddie L Thomas	(3,008.83)
05/26/2023	Expense	05/26/2023	Theresa Washburn	(1,344.36)
05/26/2023	Expense	05/26/2023	Rebecca West	(1,326.81)
05/26/2023	Expense	05/26/2023	Nicole M Whittle	(1,919.81)
05/26/2023	Expense	05/26/2023	ADP TAX	(10,381.86)
05/31/2023	Expense	May 2023	Lagers	(4,873.69)
05/31/2023	Check	SVCCHRG		(3.70)

May 2023 Credit Card Statement

Central Bank | Commercial Payments

	CCOUNT NUM		BILLING DATE	STATEN	IENT BALANCE	DUE DA	TE MIN	IMUM PAYMENT DUE
**	*** **** **** 9	588	05/31/23	Ś	\$576.07	06/26/	23	\$17.28
				97	BR BRC 019311	В ХООЗ УУ *	ENTI	R PAYMENT AMOUN
	BANKCARI P.O. BOX JEFFERSO	O SERVICE K 8100 DN CITY,			CAMDEN C CAMDEN C PO BOX 7 CAMDENTC	DD RES		<u>000970</u>
		-				an an ac a cranada a	BR * BRCB	Page 1 of 3
CCOUNT NU	MBER	COMPANY NUMBER	BILLING DATE	DUE DATE	CREDIT LIMIT	AVAI	LABLE CREDIT	
*** **** ****	9588		05/31/23	06/26/23	10,000.00		9,423.93	
TRAN RE	FERENCE NUM	IBER	MER	CHANT DESCR	IPTION		AMOUN	T NOTATIONS
* * * * FOR CUSTOME ******7348 0000/00 01 04/28 55 05 05/04 05 05 05/04 05 0 05/09 05 0 05/09 05 05 05/24 05 *******3322 0000/00		* DEASE CONTAC CONNIE BAK 3562274466 0063213647 0001671434 000176469 000186006 LINDA SIMMS	PURCHASES AMZN Mktp US*H WM SUPERCENTE WAL-MART #008 WAL-MART #008 WAL-MART #008	HANK YOU 472-1959. M7Y97300 IR #89 9 9 9 9 9 ===	Amzn.com/bill CAMDENTON CAMDENTON CAMDENTON CAMDENTON	WA MO MO MO	-1,339 -1,339.09 228 47.97 × 91.58 × 24.85 × 52.98 × 10.72 ×	228.10 .10
8 05/17 154 9 05/18 154	+49853137202	2200266663	MO DMV MO DMV		877-332-3901 8504449330 8504449330	MO MO MO	15.55 × 40.52 × 6.00 ×	
	43286312420 38390313400		AS PURCHASES INTUIT *QBooks C WWW.DOODLE.C MISCELLANE	Online COM	CL.INTUIT.COM ZURICH	CA UN	283. 200.00 × 83.40 ×	and the second
RAGE DAILY ALANCE	MONTHLY PERIODIC RATE	ANNUAL PERCENTAGE RATE	ANNUAL PERC RATE			ACCOUNT SUN		
CHASES 0.00	1.0125%	12.15%	NUMBER OF I THIS BILLING		PREVIOUS BALA PURCHASES CASH ADVANCE CREDITS		1,339.09 576.07 0.00 0.00	
1	1.4292%	17.15%	NEW CASH AD	0.00	PAYMENTS OTHER CHARGE FINANCE CHARG NEW BALANCE		-1,339.09 0.00 0.00 576.07	
0.00				0.00				

10/13/22 12:13 PM 3 0000897 20230601 3F00O101 DXCBRCB1 1 oz DOM 3F00O10000 166595 MS



Details for Order #112-9482412-5927469

Order Placed: April 26, 2023 PO number : P.O. Box 722 Amazon.com order number: 112-9482412-5927469 Order Total: \$47.97

Not Yet Shipped		
Items Ordered 3 of: Printer Cable 30 Feet, Larxavn USB Printer Cable USB 2.0 Type A Male to B Male Printer Cord USB B Cable Compatible with HP, Canon, Epson, Dell, Brother, Lexmark, Xerox, Samsung etc Sold by: Larxavn (seller profile) Condition: New	Cable Printer USB	Price \$15.99
Shipping Address: Connie Baker 100 3RD ST CAMDENTON, MO 65020-7336 United States		
Shipping Speed: Standard Shipping		
Payment information		
Payment Method: MasterCard Last digits: 7348	Item(s) Subtotal: Shipping & Handling:	

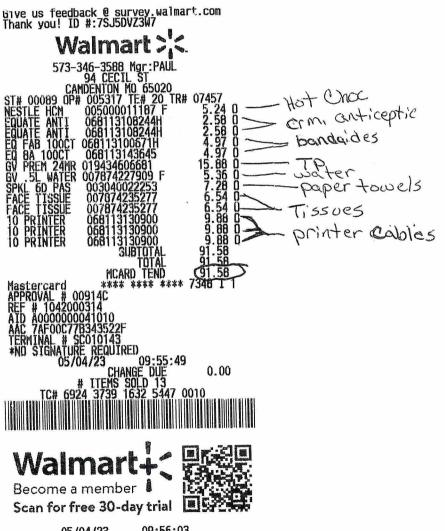
Billing address Connie Baker 100 3RD ST CAMDENTON, MO 65020-7336 United States Total before tax: \$47.97 Estimated Tax: \$0.00

Grand Total: (\$47.97

To view the status of your order, return to Order Summary .

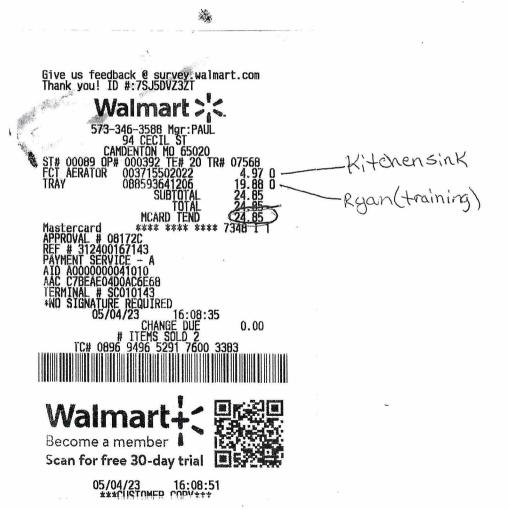
Conditions of Use | Privacy Notice © 1996-2020, Amazon.com, Inc.

Jonnie's Carl



05/04/23 09:56:03

onnie's



Jonnie's ()



A L

ł,

Connie's Car

Give us feedback @ survey.walmart.com Thank you! ID #:7SJ7H8Z23V Walmart >: <. 573-346-3588 Mgr:PAUL 94 CECIL ST CAMDENTON MO 65020 ST# 00089 OP# 000405 TE# 17 TR# 05771 GV .5L WATER 007874227909 F 5.36 0 GV .5L WATER 007874227909 F 5.36 0 SUBIDIAL 10.72 Mastercard ***** ***** ***** 7348 APPROVAL # 03343C REF # 314400593477 AID A0000000041010 AAC AE1362F37474BA1E TERMINAL # SC010701 *NO SIGNATURE REQUIRED 05/24/23 11:33:19 CHANGE DUE 0.00 # ITEMS SDLD 2 CHANGE DUE 0.00 # SUBIDIAL 05/24/23 11:33:19 CHANGE DUE 0.00 CHANGE DUE 0.00 SUBIDIAL 05/24/23 11:33:19 CHANGE DUE 0.00 # ITEMS SDLD 2

05/24/23 11:33:37 ***CUSTOMER COPY***





Paula F. Nickelson Acting Director Michael L. Parson Governor

Family Care Safety Registry Background Screening and Employment Eligibility System

May 02, 2023

 Tracking Number:
 117009024810

 Purchase Receipt Confirmation:
 21204943

The following information has been submitted to the Family Care Safety Registry (FCSR) - BSEES for processing:

Name:			
Address:			
Email:			
Social Security Number:			
Date of Birth:			
Gender:			
Amount Paid:	\$15.00	-	
Processing Fee:	\$0.55		
Total Amount Charged:	\$15.55		

Print this page and keep a copy for your records. If you are registering for employment purposes, you may take this with you to your interview. Your registration will be processed by the FCSR and a letter will be delivered to the email address provided. Future background screening requests will be processed free of charge. In order for your employer to receive the background screening results, they must request a background screening from FCSR via Internet, telephone or fax. If you have any questions, contact the FCSR toll-free at 1-866-422-6872.

PROMOTING HEALTH AND SAFETY

The Missouri Department of Health and Senior Services' vision is optimal health and safety for all Missourians, in all communities, for life.

Make A Payment - Review Payment - Missouri: MyDMV

Q, Review Payment	*
andar indentadi baki di menekar menehimi kecia sa sa sa karaka keci kara sa karaka kecikar karaka sa sa karaka Manana	1 xx
ltem	Amount
Record Sales	\$39.48
Transaction Fee:	\$1.04
Total Amount Due:	\$40.52
	(\$40.52)
Total Payment Method:	(\$40.52)
A state of the second state of the second constraints of the second state of the se	

I A Transaction Fee has been included in the total amount paid for this transaction.

I agree to the Payment Terms of Service and authorize this payment.

◀ Back to Payment Method

📜 Shopping Cart

Record Sales

ProdX665048 - 92cecbe80ef749b68fe71b8f418ec722

Subtotal

2.4

\$39.48

\$39.48

× Cancel Transaction

🗸 Make Payment

Payment Receipt

noreply@ncr.com <noreply@ncr.com> Thu 5/18/2023 11:43 AM To: Linda Simms <linda@ccddr.org>

Missouri: MyDMV Payment Receipt				
Thank You for Your Payment				
Please save this Confirmation Number for your personal records.				
Customer Name				
Linda Simms				
Effective Date				
5/18/2023 11:42 AM Central Standard Time				
Confirmation Number				
20189226				
Payment Method	Amount			
MasterCard ***** 3322		\$6.00		
Item	Payment			
Record Sales		\$5.64		
Transaction Fee:		\$0.36		
Total Amount Paid:		\$6.00		

Payment Details

Record Sales

: ProdX666449 - : 34791845048d49738a9e28d910d614de - Linda Simms - \$5.64

A Transaction Fee has been included in the total amount paid for this transaction.

auckbooks.

Intuit Inc. 2800 E. Commerce Center Place Tucson, AZ 85706

Invoice

Invoice number: 10001225657811 Total: \$200.00 Date: May 4, 2023 Payment method: MASTER ending 9314 Payment authorization code: 04761C

Bill to

Edmond J Thomas Camden County Developmental Disability Resources 100 3rd St PO Box 722 Camdenton, MO 65020-7336 US Address may be standardized for tax purposes **Company ID:** 464240995

Payment details

Item	Qty	Unit price	Amount
QuickBooks Online Advanced Sales tax - Exempt:	1	\$200.00	\$200.00 \$0.00
Total invoice:			\$200.00

Tax reporting information Period for monthly fees: Total without tax: Total tax:

May 4, 2023 - Jun 4, 2023 \$200.00 \$0.00

(1) For subscriptions, your payment method on file will be automatically charged monthly/annually at the then-current list price until you cancel. If you have a discount it will apply to the then-current list price until it expires. To cancel your subscription at any time, go to Account & Settings and cancel the subscription. (2) For one-time services, your payment method on file will reflect the charge in the amount referenced in this invoice. Terms, conditions, pricing, features, service, and support options are subject to change without notice.

All dates and times are Pacific Standard Time (PST).

1/1 | Number: 10001225657811



Doodle AG Werdstrasse 21

8004 Zurich, Switzerland https://doodle.com https://help.doodle.com/hc/en-us/requests/new

Credit Suisse AG, CH-8070 Zurich Clearing Nr. 4835 CHF IBAN CH27 0483 5266 5337 0100 0 EUR IBAN CH90 0483 5266 5337 0200 0 USD IBAN CH63 0483 5266 5337 0200 1 BIC CRESCHZZ80A

the second of

BILLED TO Camden County Developmental Disability Resources P.O. Box 722 Camdenton, 65020 United States director@ccddr.org

INVOICE

Invoice # DDL-29188524362748 Invoice Date May 14, 2023 Invoice Amount \$83.40 (USD) Customer ID 1380570492348933 Payment Terms Due Upon Receipt PAID

17 - 17 - 18 17 - 19

SUBSCRIPTION ID 16CW2GSXOJhgg1Htn Billing Period May 14, 2023 to May 14, 2024

UNITS	UNIT PRICE	AMOUNT (USD)
1	\$83.40	\$83.40
	Total	\$83.40
TRANS	ACTION	
	υνπς 1 TRANS Amount Di	1 \$83.40

PAYMENTS

\$83.40 was paid on 14 May, 2023 15:18 CEST by MasterCard card ending 9314.

NOTES

Please include your Invoice number as reference for the bank transfer.

Resolutions 2023-16, 2023-17, and 2023-18



camden county sb40 board of directors **RESOLUTION NO. 2023-16**

PARTNERSHIP FOR HOPE WAIVER AGREEMENT WITH THE DDD

WHEREAS, Sections 205.968-205.972 RSMo and subsequent passage by Camden County voters of the Senate Bill 40 enabling legislation in August of 1980 allows for the business, property, affairs, administrative control, and management to rest solely with the Camden County SB40 Board of Directors (dba Camden County Developmental Disability Resources).

WHEREAS, the Camden County SB 40 Board (dba Camden County Developmental Disability Resources) has approved continuing funding for the Partnership for Hope Waiver for qualifying Camden County residents through passage of Resolution 2012-6 on May 21st, 2012.

WHEREAS, the Camden County SB 40 Board (dba Camden County Developmental Disability Resources) wishes to continue partnering with the Division of Developmental Disabilities for the purpose of preventing or delaying institutional services for qualifying Camden County residents who require minimal services in order to continue living in the community.

NOW, THEREFORE, BE IT RESOLVED:

1. That the Camden County Senate Bill 40 Board (dba Camden County Developmental Disability Resources), hereafter referred to as the "Board", hereby acknowledges and agrees with the continuing commitment outlined in the Partnership for Hope Waiver guidelines to provide funding for qualifying Camden County residents.

2. That the Board authorizes the Executive Director to sign and execute the Partnership for Hope Waiver Agreement with the Division of Developmental Disabilities (DDD) once the Agreement has been finalized and agreed upon through negotiations with the DDD via the Missouri Association of County Developmental Disabilities Services, to which the Board is a voting association member.

3. A quorum has been established for vote on this Resolution, this resolution has been approved by a majority Board vote as defined in the Board bylaws, and this resolution shall remain in effect until otherwise amended or changed.

Chairperson/Officer/Board Member

Date

Secretary/Vice Chairperson/Treasurer/Board Member



CAMDEN COUNTY SB40 BOARD OF DIRECTORS RESOLUTION NO. 2023-17

KEYSTONE RENOVATIONS – LEVEL 2 OPTION – PHASE 2 IMPLEMENTATION

WHEREAS, Sections 205.968-205.972 RSMo and subsequent passage by Camden Co. voters of the Senate Bill 40 enabling legislation in August of 1980 allows for the business, property, affairs, administrative control, and management to rest solely with the Camden County SB40 Board of Directors (dba Camden County Developmental Disability Resources).

WHEREAS, The Camden County SB 40 Board publicly requested proposals and subsequently awarded services for architectural and construction administration services in accordance with Missouri Statutes and Agency Policy #31 – Procurement.

WHEREAS, The Camden County SB 40 Board executed a Purchase of Services and/or Supports agreement with Columbia Associates, which identified the development of renovation and design options of its Keystone facility for consideration before implementing Phase Two of the agreement.

NOW, THEREFORE, BE IT RESOLVED:

1. That the Camden County Senate Bill 40 Board (dba Camden County Developmental Disability Resources), hereafter referred to as the "Board", has allocated restricted funds for the renovation and design costs associated with the Keystone facility and acknowledges receipt of three renovation and design options from Columbia Associates for the Keystone facility.

2. That the Board has chosen the "Level Two Remodel Cost" option presented by Columbia Associates (see Attachment "A" hereto) and authorizes the implementation of Phase Two of the Purchase of Services and/or Supports Agreement.

3. That the Board believes the "Level Two Remodel Cost" option is the best and most feasible option and is not cost prohibitive based on the allocated restricted funds available for the project and other known factors considered as of the date of this Resolution.

4. A quorum has been established for vote on this resolution, this resolution has been approved by a majority Board vote as defined in the Board bylaws, and this resolution shall remain in effect until otherwise amended or changed.

Chairperson/Officer/Board Member

Attachment "A" to Resolution 2023-17

columbia associates

architecture • p.o. box 41 columbia, missouri 65205

p 573.442.8888 f 573.443.3910 www.ColumbiaAssociatesArchitecture.com

Estimated Project Costs

July 18, 2023

Addition and Remodel

Camden County Developmental Disability Resources

Keystone Industrial Park

Camdenton, MO

Cost Summary	Level Subtotal	<u>Total Cost</u>
Level One Remodel Cost	\$301,375	\$301,375
Level Two Remodel Cost	\$142,675	\$444,050
Level Three Addition and Remodel Cost	\$158,538	\$602,588

Estimate Detail

Level One Remodel Estimate

Division description	<u>quantity</u> uni	t meas. <u>unit cost</u>	estimated cost	division totals
01 General Requirements				<u>\$14,500</u>
.1 insurance, permits	1 l/s	\$2,000	\$2,000	
.2 project supervision	1 l/s	\$10,000	\$10,000	
.3 dumpster service	10 ea	\$250	\$2,500	
02 Existing Conditions				<u>\$8,000</u>
.1 interior wall and finish demo	1 l/s	\$8,000	\$8,000	
03 Cast in Place Concrete				<u>\$13,250</u>
.1 new entry landing and side walk	750 sf	\$15	\$11,250	
.2 conc floor slab infill & patches	1 l/s	\$2,000	\$2,000	
<u>04 Masonry</u>			not required	-
<u>05 Steel</u>			not required	-
06 Wood, Plastics & Composites				<u>\$9,720</u>
.1 interior wall framing	3240 sf	\$3	\$9,720	
07 Thermal & Moisture Barriers				<u>\$17,050</u>
.1 new roof shingles	3200 sf	\$3.0	\$9,600	
.2 vinyl siding repairs	250 sf	\$15	\$3,750	
.3 exterior caulking	1 l/s	\$1,000.0	\$1,000	
.4 insulation	2700 sf	\$1.0	\$2,700	

.1 interior doors	19 each	\$750	\$14,250	
.2 exterior doors	2 each	\$1,000	\$2,000	
				4-
<u>09 Finishes</u>		40	404,000	<u>\$7</u>
.1 gypsum board	7000 each	\$3	\$21,000	
.2 carpeting	2500 sf	\$6	\$15,000	
.3 vinyl sheet flooring	195 sf	\$4	\$780	
.4 vinyl base	950 lf	\$3	\$2,850	
5. interior painting	11250 sf	\$3	\$33,750	
.4 exterior painting	200 sf	\$3	\$600	
<u>10 Specialties</u>				0
.1 toilet accessories	1 each	\$1,000	\$1,000	
<u>12 Furnishings</u>				c z
.1 lavatory countertops	1 each	\$750	\$750	
.2 Break Area cabinets, top	10 lf	\$300	\$3,000	
.3 Break Area equipment	2 each	\$1,000	\$2,000	
13 Special Contruction			not required	
14 Conveying Equipment			not required	
21 Fire Suppression			not required	
22 Plumbing				
.1 new piping configuration	2 each	\$1,500	\$3,000	
.2 new plumbing fixtures	3 each	\$1,000	\$3,000	
	0 00011	<i>+_,</i>	<i>40,000</i>	
<u>23 HVAC</u>				<u>\$2</u>
.1 add'l unit, ductwork	2700 each	\$8	\$21,600	
26 Electrical				<u>\$</u> 2
.1 add'l outlets and lights	2700 sf	\$10	\$27,000	
<u>31 Earthwork</u>				
.1 excav & grading	0 l/s	\$5,000	\$0	
32 Exterior Improvements				<u>\$</u> 2
.1 accessible parking paint, accessories	1 l/s	\$1,000	\$1,000	
.2 regrade and expand gravel parking lot	10500 sf	\$1	\$10,500	
.3 storm water control at Keystone Dr	1 l/s	\$15,000	\$15,000	
.4 seed, mulch, landscape	1 l/s	\$500	\$500	
Subtotal				\$2
Contractor Overhead & Profit 25%				\$6

Level Two Remodel Estimate

O1 General Requirements1 insurance, bonds1 l/s\$0\$02 project supervision1 l/s\$2,000\$2,0003 dumpster service5 ea\$250\$1,250O2 Existing Conditions780 sf\$5\$3,9001 concrete floor grinding and leveling780 sf\$15\$11,2502 Cast in Place Concrete140 sf\$10\$1,4002 conc floor slab infill & patches140 sf\$10\$1,40004 Masonrynot required.05 Steelnot required1 interior wall framing675 sf\$3\$2,025.2 exterior wall infill, stiffening framing1035 sf\$3\$3,10507 Thermal & Moisture Barriers0 sf\$3.0\$0	<u>\$3,250</u> <u>\$3,900</u>
1 insurance, bonds1 l/s\$0\$02 project supervision1 l/s\$2,000\$2,0003 dumpster service5 ea\$250\$1,250O2 Existing Conditions.1 concrete floor grinding and leveling780 sf\$5\$3,900O3 Cast in Place Concrete1 new employee entry landing, walk750 sf\$15\$11,250.2 conc floor slab infill & patches140 sf\$10\$1,400O4 MasonryO5 Steel1 interior wall framing675 sf\$3\$2,025.2 exterior wall infill, stiffening framing1035 sf\$3\$3,105O7 Thermal & Moisture Barriers	
.2 project supervision1 l/s\$2,000\$2,000.3 dumpster service5 ea\$250\$1,250 O2 Existing Conditions .1 concrete floor grinding and leveling780 sf\$5\$3,900 O3 Cast in Place Concrete .1 new employee entry landing, walk750 sf\$15\$11,250.2 conc floor slab infill & patches140 sf\$10\$1,400 O4 Masonry not requirednot required. O5 Steel .1 interior wall framing675 sf\$3\$2,025.1 interior wall infill, stiffening framing1035 sf\$3\$2,025 O7 Thermal & Moisture Barriers .1 log\$103 sf\$3\$3,105	<u>\$3,900</u>
.3 dumpster service5 ea\$250\$1,250 D2 Existing Conditions . 1 concrete floor grinding and leveling780 sf\$5\$3,900 D3 Cast in Place Concrete . 1 new employee entry landing, walk750 sf\$15\$11,250.2 conc floor slab infill & patches140 sf\$10\$1,400 D4 Masonry not required. D5 Steel not required1 interior wall framing675 sf\$3\$2,025.2 exterior wall infill, stiffening framing1035 sf\$3\$3,105 D7 Thermal & Moisture Barriers U	<u>\$3,900</u>
.1 concrete floor grinding and leveling780 sf\$5\$3,900O3 Cast in Place Concrete .1 new employee entry landing, walk750 sf\$15\$11,250.2 conc floor slab infill & patches140 sf\$10\$1,400O4 Masonrynot required_O5 Steelnot required_O6 Wood, Plastics & Composites .2 exterior wall framing675 sf\$3\$2,025O7 Thermal & Moisture Barriers035 sf\$3\$3,105	<u>\$3,900</u>
.1 concrete floor grinding and leveling780 sf\$5\$3,900O3 Cast in Place Concrete .1 new employee entry landing, walk750 sf\$15\$11,250.2 conc floor slab infill & patches140 sf\$10\$1,400O4 Masonrynot required_O5 Steelnot required_O6 Wood, Plastics & Composites .2 exterior wall framing675 sf\$3\$2,025O7 Thermal & Moisture Barriers035 sf\$3\$3,105	<u>\$3,900</u>
O3 Cast in Place Concrete.1 new employee entry landing, walk750 sf\$15\$11,250.2 conc floor slab infill & patches140 sf\$10\$1,400O4 Masonrynot required_O5 Steelnot required_O6 Wood, Plastics & Composites.1 interior wall framing675 sf\$3\$2,025.2 exterior wall infill, stiffening framing1035 sf\$3\$3,105O7 Thermal & Moisture Barriers	
.1 new employee entry landing, walk750 sf\$15\$11,250.2 conc floor slab infill & patches140 sf\$10\$1,40004 Masonrynot required_05 Steelnot required_06 Wood, Plastics & Composites1 interior wall framing675 sf\$3.2 exterior wall infill, stiffening framing1035 sf\$307 Thermal & Moisture Barriers_	
.2 conc floor slab infill & patches140 sf\$10\$1,400O4 Masonrynot required_O5 Steelnot required_O6 Wood, Plastics & Composites1 interior wall framing675 sf\$3\$2,025.2 exterior wall infill, stiffening framing1035 sf\$3\$3,105O7 Thermal & Moisture BarriersUUU	<u>\$12,650</u>
O4 Masonrynot requiredO5 Steelnot requiredO6 Wood, Plastics & Compositesnot required.1 interior wall framing675 sf\$3\$2,025.2 exterior wall infill, stiffening framing1035 sf\$3\$3,105O7 Thermal & Moisture Barriers5353,10553	
O5 Steelnot requiredO6 Wood, Plastics & Composites.1 interior wall framing675 sf.2 exterior wall infill, stiffening framing1035 sf.3 \$3,105	
O6 Wood, Plastics & Composites.1 interior wall framing675 sf\$3\$2,025.2 exterior wall infill, stiffening framing1035 sf\$3\$3,105O7 Thermal & Moisture Barriers	
.1 interior wall framing675 sf\$3\$2,025.2 exterior wall infill, stiffening framing1035 sf\$3\$3,105OT Thermal & Moisture Barriers	
.2 exterior wall infill, stiffening framing 1035 sf \$3 \$3,105 07 Thermal & Moisture Barriers	<u>\$5,130</u>
07 Thermal & Moisture Barriers	
.1 new roof shingles 0 sf \$3.0 \$0	<u>\$6,660</u>
.2 vinyl siding repairs 150 sf \$15 \$2,250	
.3 exterior caulking 1 l/s \$500.0 \$500	
.4 insulation 1955 sf \$2.0 \$3,910	
<u>08 Openings</u>	<u>\$8,750</u>
.1 interior doors 5 each \$750 \$3,750	
.2 exterior doors 1 each \$1,000 \$1,000	
.3 vinyl windows 4 each \$1,000 \$4,000	
<u>09 Finishes</u>	<u>\$26,050</u>
.1 gypsum board 3260 each \$3 \$9,780	
.2 carpeting 860 sf \$6 \$5,160	
.3 vinyl sheet flooring 115 sf \$4 \$460	
.4 vinyl base 240 lf \$3 \$720	
5. interior painting 3260 sf \$3 \$9,780	
.4 exterior painting 50 sf \$3 \$150	
10 Specialties	<u>\$2,000</u>
.1 toilet accessories 2 each \$1,000 \$2,000	
<u>12 Furnishings</u>	<u>\$1,500</u>
.1 lav countertops 2 each \$750 \$1,500	
13 Special Contruction not required	
- not required	<u>\$0</u>

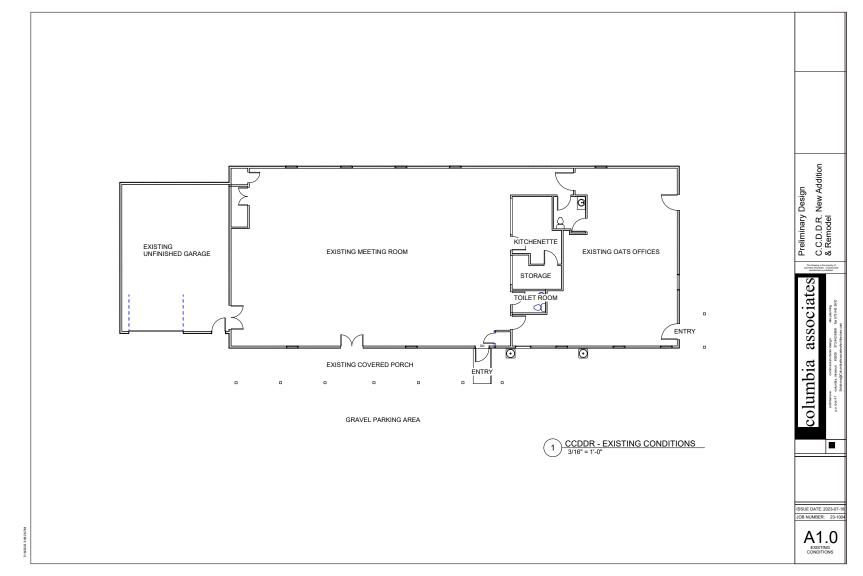
22 Plumbing				<u>\$7,00</u>
.1 new piping configuration	2 each	\$1,500	\$3,000	
.2 new plumbing fixtures	4 each	\$1,000	\$4,000	
<u>23 HVAC</u>				<u>\$13,12</u>
.1 add'l unit, ductwork	875 each	\$15	\$13,125	
<u>26 Electrical</u>				<u>\$13,12</u>
.1 add'l outlets and lights	875 each	\$15	\$13,125	
31 Earthwork		t	4.5	<u>\$(</u>
.1 excav & grading	0 l/s	\$5,000	\$0	
32 Exterior Improvements				<u>\$11,000</u>
.1 accessible parking paint, accessories	1 l/s	\$1,000	\$1,000	
.2 regrade and expand gravel parking lot	0 lf	\$40	\$0	
.3 storm water control at Keystone Dr	0 lf	\$250	\$0	
.4 seed, mulch, landscape	0 l/s	\$5,000	\$0	
.5 extend septic drain field	1 l/s	\$10,000	\$10,000	
Subtotal				\$114,140
Contractor Overhead & Profit 25%				\$28,53

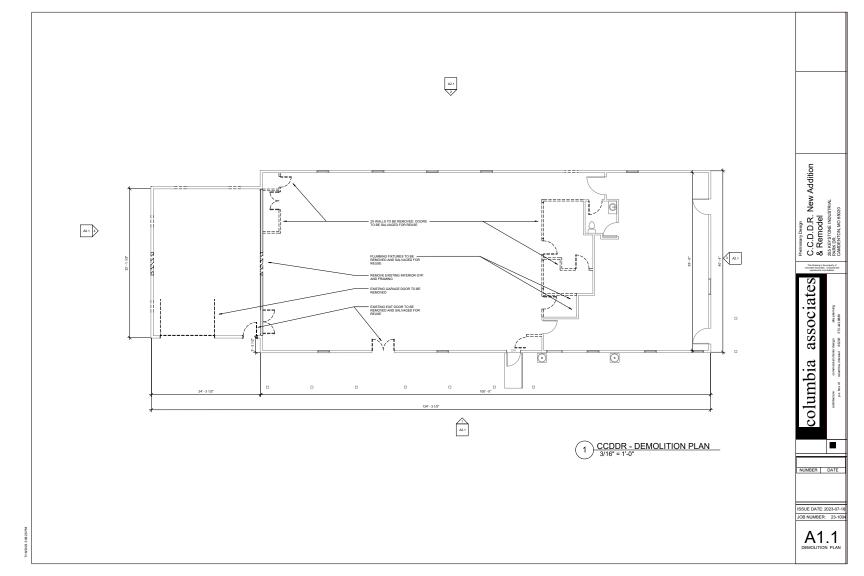
Level Three Addition and Remodel Estimate

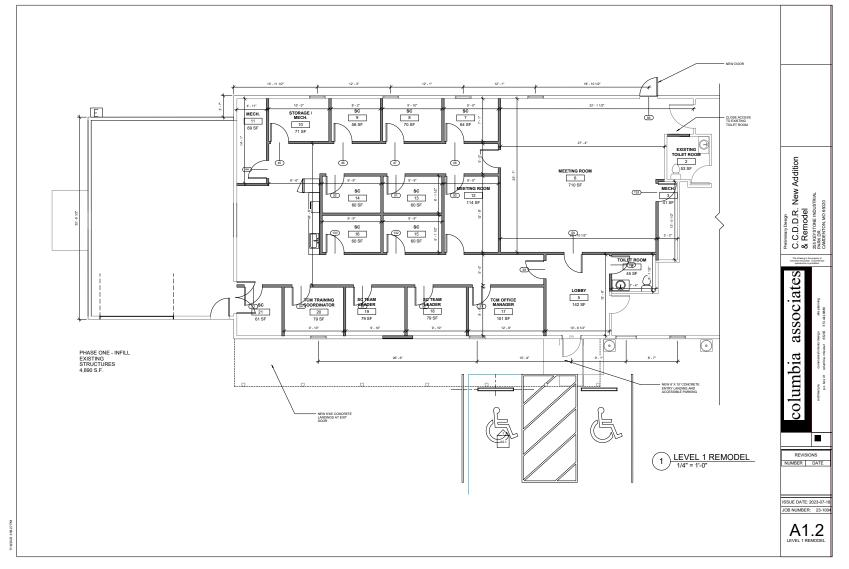
Division description	quantity unit meas.	<u>unit cost</u>	estimated cost	division totals
01 General Requirements				<u>\$3,250</u>
.1 insurance, bonds	1 l/s	\$0	\$0	
.2 project supervision	1 l/s	\$2,000	\$2,000	
.3 dumpster service	5 ea	\$250	\$1,250	
02 Existing Conditions				<u>\$0</u>
.1 concrete floor grinding and leveling	0 sf	\$5	\$0	
03 Cast in Place Concrete				<u>\$26,250</u>
.1 new entry landing and side walk	0 l/s	\$15,125	\$0	
.2 conc floor slab infill & patches	0 sf	\$10	\$0	
.3 Bldg addition foundation	18 cy	\$1,000	\$18,000	
.4 concrete slab	825 sf	\$10	\$8,250	
<u>04 Masonry</u>			not required	-
<u>05 Steel</u>			not required	_
06 Wood, Plastics & Composites				<u>\$10,950</u>
.1 addition wall and roof framing	900 sf	\$3	\$2,700	
.2 roof trusses	825 sf	\$10	\$8,250	
07 Thermal & Moisture Barriers				<u>\$19,860</u>
.1 new roof shingles	900 sf	\$3.0	\$2,700	

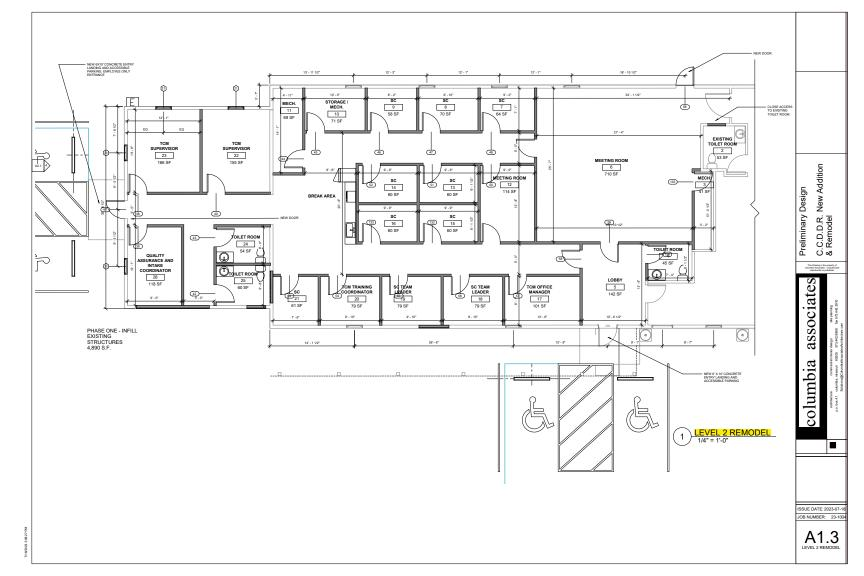
al Cost for Level Three Addit	ional and Remode	l		\$158,5
Contractor Overhead & Profit 25%				\$31,7
Subtotal				\$126,8
seed, mulch, landscape	1 l/s	\$1,000	\$1,000	
storm water control at Keystone Dr	0 lf	\$250	\$0	
regrade and expand gravel parking l		\$40	\$0	
pave accessible parking spaces	0 sf	\$10	\$0	
Exterior Improvements				<u>\$1,</u>
excav & grading	1 l/s	\$5,000	\$5,000	
<u>Earthwork</u>				<u>\$5,</u>
add'l outlets and lights	825 each	\$15	\$12,375	
Electrical		1		<u>\$12,</u>
add'l unit, ductwork	825 each	\$15	\$12,375	
<u>HVAC</u>				<u>\$12,</u>
new plumbing fixtures	0 each	\$1,000	\$0	
new piping configuration	0 each	\$1,000	\$0	
Plumbing		<i>64</i> 000	4.0	
			notrequired	
Fire Suppression			not required	
Conveying Equipment			not required	
Special Contruction			not required	
lav countertops	0 each	\$750	\$0	
Furnishings				
	u each	\$1,000	ŞU	
<u>Specialties</u> toilet accessories	0 each	\$1,000	\$0	
Createlling				
exterior painting	100 sf	\$3	\$300	
interior painting	3435 sf	\$3	\$10,305	
vinyl base	290 lf	\$3	\$870	
vinyl sheet flooring	0 sf	\$4	\$0	
carpeting	790 sf	\$6	\$4,740	
<u>Finishes</u> gypsum board	3435 each	\$3	\$10,305	<u>\$26</u>
etataka a				¢
windows	6 each	\$750	\$4,500	
exterior doors	1 each	\$1,000	\$1,000	
interior doors	5 each	\$750	\$3,750	
<u>Openings</u>				<u>\$9</u> ,
insulation	1955 sf	\$2.0	\$3,910	
exterior caulking	1 l/s	\$500.0	\$500	
	A 1 /	6500.0	÷-00	

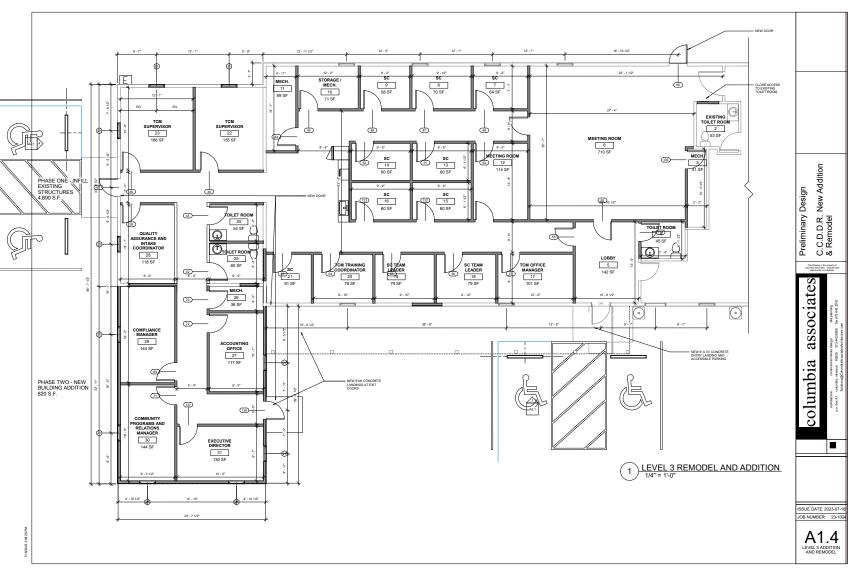


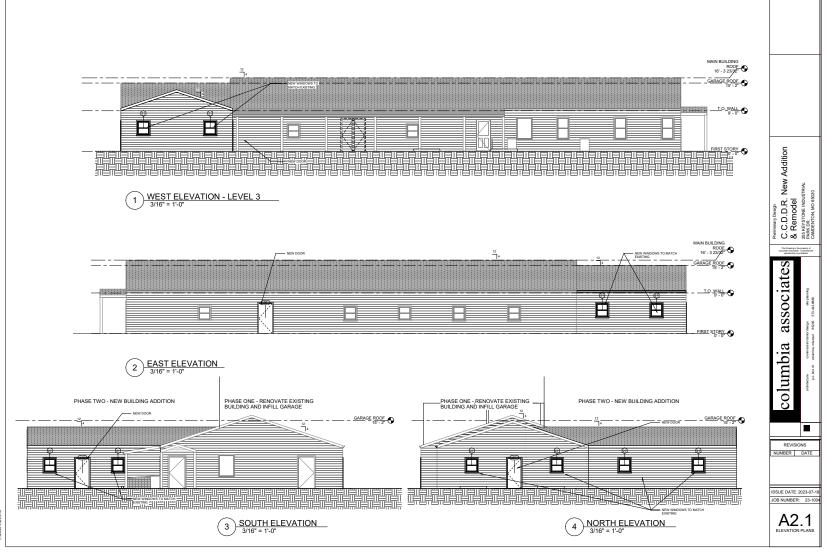


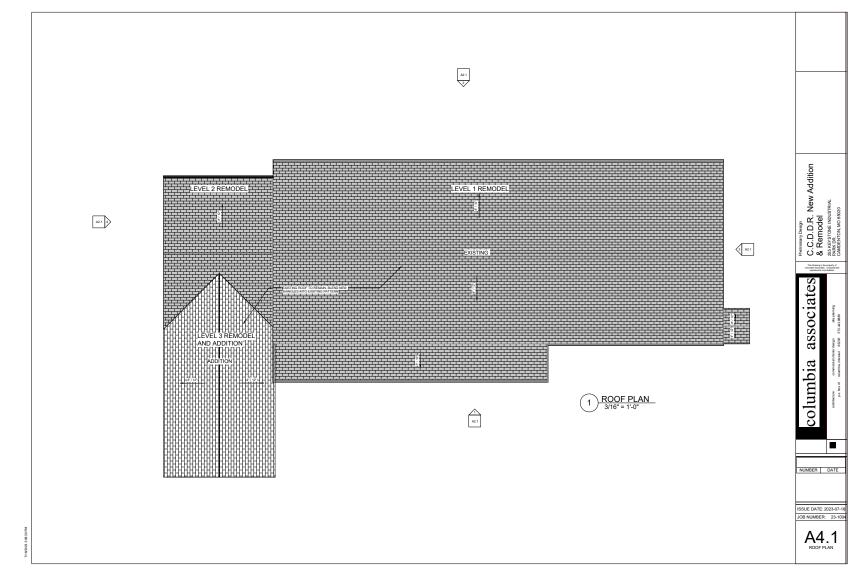














camden county SB40 BOARD of Directors RESOLUTION NO. 2023-18

OATS SPECIAL FUNDING REQUEST

WHEREAS, Sections 205.968-205.972 RSMo and subsequent passage by Camden Co. voters of the Senate Bill 40 enabling legislation in August of 1980 allows for the business, property, affairs, administrative control, and management to rest solely with the Camden County SB40 Board of Directors (dba Camden County Developmental Disability Resources).

WHEREAS, The Camden County SB 40 Board has historically approved and authorized special funding requests from service providers for Camden County clients when warranted and deemed necessary.

NOW, THEREFORE, BE IT RESOLVED:

1. That the Camden County Senate Bill 40 Board (dba Camden County Developmental Disability Resources), hereafter referred to as the "Board", recognizes a Special Funding Request (see Attachment "A" hereto) has been received from OATS, Inc.

2. That the Board acknowledges the funding request is for an operational shortfall, which could potentially lead to future service interruptions for CCDDR clients working at LAI, and funding is necessary for ongoing OATS, Inc. transportation services for LAI employment purposes.

3. A quorum has been established for vote on this resolution, this resolution has been approved by a majority Board vote as defined in the Board bylaws, and this resolution shall remain in effect until otherwise amended or changed.

Chairperson/Officer/Board Member

Date

Secretary/Vice Chairperson/Treasurer/Board Member

Attachment "A" to Resolution 2023-18

CAMDEN COUNTY DEVELOPMENTAL DISABILITY RESOURCES SPECIAL FUNDING REQUEST

I. AGENCY INFORMATION

Agency Name: OATS, Inc.

Address: 2501 Maguire Blvd, Columbia, MO 65201

Phone #: 573-443-4516

Contact Person: Gary Anspach

II. FUNDING REQUESTED

Purpose of this Special Funding Request:

	New Service and/or Support Program
	Transportation
	Community Inclusion
	Community Employment
	Housing
	Vehicle(s)
	Property Acquisition and/or New Construction
	Other Capital/Major Purchases (Equipment, Renovations, Major Repairs, etc.)
	Health & Safety Abatement
~	Operational Shortfall
	Other:

Amount Requested: \$ 64,336.85

(All supporting evidence associated with this request MUST be attached. CCDDR Reserves the right to request additional documentation as needed to support this Funding Request. See CCDDR Policy #10)

"I certify to the best of my knowledge and belief that all data supplied with this request is true and correct to the best of my knowledge. This request has been duly authorized by the governing body of the applicant, and I further understand and agree to the conditions and funding policies issued by Camden County Developmental Disability Resources."

(Authorized Signature) Printed Name of Authorized Agency Representative: <u>Gary Anspach</u>

OATS Transportation				
Operational Short Fall by Month FY2023				
July 2022	\$ 4,887.59			
August 2022	\$ 6,052.68			
September 2022	\$ 5,860.61			
October 2022	\$ 5,545.23			
November 2022	\$ 5,225.70			
December 2022	\$ 5,101.42			
January 2023	\$ 4,056.74			
February 2023	\$ 5,889.74			
March 2023	\$ 5,772.30			
April 2023	\$ 5,405.40			
May 2023	\$ 5,577.00			
June 2023	\$ 4,962.44			
Total	\$ 64,336.85			

This operational shortfall request is to cover the costs associated with the LAI remployment routes.

The operational shortfall is the gap between the total cost of service and amounts collected from fares and DMH waiver reimbusrments.

Biannual Ethics Commission Resolution

CAMDEN COUNTY DEVELOPMENTAL DISABILITY RESOURCES

BOARD OF DIRECTORS BI-ANNUAL ETHICS COMMISSION RESOLUTION

A resolution of Camden County Senate Bill 40 Board (d/b/a Camden County Developmental Disability Resources), whose offices are located in Camdenton and Osage Beach, of Camden County, Missouri, is adopted to establish a procedure to disclose potential conflicts of interest and substantial interests for certain officials.

BE IT RESOLVED by the Board of Directors of Camden County Developmental Disability Resources, whose offices are located in Camdenton and Osage Beach, of Camden County, Missouri, as follows:

Section 1 - Declaration of Policy:

The proper operation of government requires that public officials and employees be independent, impartial, and responsible to the people; that government decisions and policy be made in the proper channels of the governmental structure; that public office not be used for personal gain; and that the public have confidence in the integrity of its government. In recognition of these goals, there is hereby established a procedure for disclosure by certain officials and employees of private financial or other interests in matters affecting the Board.

Section 2 - Conflicts of Interest

- A. All elected and appointed officials as well as employees of a political subdivision must comply with section 105.454 of Missouri Revised Statutes on conflicts of interest as well as any other state law governing official conduct.
- B. Any member of the governing body of a political subdivision who has a "substantial or private interest" in any measure, bill, order or ordinance proposed or pending before such governing body must disclose that interest to the secretary or clerk of such body and such disclosure shall be recorded in the appropriate journal of the governing body. Substantial or private interest is defined as ownership by the individual, his spouse, or his dependent children, whether singularly or collectively, directly or indirectly of: (1) 10% or more of any business entity; or (2) an interest having a value of \$10,000 or more; or (3) the receipt of a salary, gratuity, or other compensation or remuneration of \$5,000 or more, per year from any individual, partnership, organization, or association within any calendar year.

Section 3 - Disclosure Reports

Each elected official, candidate for elective office, the chief administrative officer, the chief purchasing officer, and the full-time general counsel shall disclose the following

information by May 1st, or the appropriate deadline as referenced in Section 105.487, RSMo, if any such transactions occurred during the previous calendar year:

- A. For such person, and all persons within the first degree of consanguinity or affinity of such person, the date and the identities of the parties to each transaction with a total value in excess of five hundred dollars, if any, that such person had with the political subdivision, other than compensation received as an employee or payment of any tax, fee or penalty due to the political subdivision, and other than transfers for no consideration to the political subdivision.
- B. The date and the identities of the parties to each transaction known to the person with a total value in excess of five hundred dollars, if any, that any business entity in which such person had a substantial interest, had with the political subdivision, other than payment of any tax, fee or penalty due to the political subdivision or transactions involving payment for providing utility service to the political subdivision, and other than transfers for no consideration to the political subdivision.
- C. The chief administrative officer, chief purchasing officer, and candidates for either of these positions also shall disclose by May 1, or the appropriate deadline as referenced in Section 105.487, RSMo, the following information for the previous calendar year:
 - 1) The name and address of each of the employers of such person from whom income of one thousand dollars or more was received during the year covered by the statement;
 - 2) The name and address of each sole proprietorship that he owned; the name, address and the general nature of the business conducted of each general partnership and joint venture in which he was a partner or participant; the name and address of each partner or co participant for each partnership or joint venture unless such names and addresses are filed by the partnership or joint venture with the secretary of state; the name, address and general nature of the business conducted of any closely held corporation or limited partnership in which the person owned ten percent or more of any class of the outstanding stock or limited partnership that is listed on a regulated stock exchange or automated quotation system in which the person owned two percent or more of any class of outstanding stock, limited partnership units or other equity interests;
 - 3) The name and address of each corporation for which such person served in the capacity of a director, officer or receiver.

Section 4 -Filing of Reports

A. The financial interest statements shall be filed at the following times, but no person is required to file more than one financial interest statement in any calendar year:

- 1) Every person required to file a financial interest statement shall file the statement annually not later than May 1 and the statement shall cover the calendar year ending the immediately preceding December 31; provided that any member of the Board may supplement the financial interest statement to report additional interests acquired after December 31 of the covered year until the date of filing of the financial interest statement;
- Each person appointed to office shall file the statement within thirty days of such appointment or employment covering the calendar year ending the previous December 31;
- 3) Every candidate required to file a personal financial disclosure statement shall file no later than fourteen days after the close of filing at which the candidate seeks nomination or election or nomination by caucus. The time period of this statement shall cover the twelve months prior to the closing date of filing for candidacy.
- B. Financial disclosure reports giving the financial information required in Section 3 shall be filed with the local political subdivision and with the Missouri Ethics Commission. The reports shall be available for public inspection and copying during normal business hours.

Section 5 - Filing of Ordinance

A certified copy of the resolution, adopted prior to September 15th, shall be sent within ten days of its adoption to the Missouri Ethics Commission.

Section 6 - Effective Date

This ordinance shall be in full force and effect from and after the date of its passage and approval and shall remain in effect for two years from the date of passage.

Chairperson Signature

Date

Attest: Clerk/Secretary